NISSAN

Business Report 2008

i.



NISSAN MOTOR CO., LTD.

Letter from Management 1
Consolidated Business Report 2
Notice of convocation of the 110th ordinary general meeting of shareholders, an attached document (translation)
1. Jigyo-Houkoku · · · · · · · · · · · · · · · · · · ·
2. Consolidated Balance Sheet
3. Consolidated Statement of Income
4. Consolidated Statement of Changes in Net Assets ··· 25
5. Notes to Consolidated Financial Statements · · · · · 27
6. Non-Consolidated Balance Sheet · · · · · · · · · · · 32
7. Non-Consolidated Statements of Income ······ 34
8. Non-Consolidated Statements of Changes
in Net Assets ······ 35
9. Notes to Non-Consolidated Financial Statements \cdots 37
10. Copy of Consolidated Independent Auditors' Report · · · · · · · · · · · · · · · · · · ·
11. Copy of Independent Auditors' Report · · · · · · · 42
12. Copy of Audit Report of Board of Statutory Auditors · · · · · · · · · · · · 43
Shareholder Memo

Nissan ended fiscal year 2008 with better-than-expected results, but the absolute numbers show that significant challenges remain. The financial crisis and economic recession are ongoing, and market conditions continue to be volatile. Nissan's recovery plan is fully engaged and has been embraced by all employees. The plan has two main objectives: to return to positive free cash flow and to positive consolidated operating profit as soon as possible.

Our priorities are clearly defined. We have specific action plans in place that will support our efforts to preserve cash and improve profitability as we manage through this global crisis.

Ten years ago, when the Renault-Nissan Alliance was formed, Nissan proved its capabilities in a crisis situation, and we are seeing the same kind of rapidresponse effectiveness today. In the fourth quarter of fiscal 2008, we made a 400 billion yen improvement to net automotive debt and a 300 billion yen contribution to cash on hand. This accomplishment occurred in three months amid highly volatile conditions.

Nissan is adept at facing crises, but our abilities go far beyond crisis management. Our company has knowledge and skills that are being used to create innovative products, such as zero-emission vehicles and breakthrough global entry cars. We are building a presence in emerging markets and becoming more costefficient so we can offer greater value to our customers. We value the strengths that come from our diverse workforce and from our Alliance with Renault.

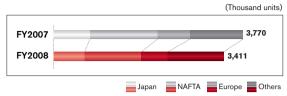
The effective execution of all these measures will not only make it possible for Nissan to weather the current crisis, but also to be ready for the future.

(puls, blue w Britin

Carlos Ghosn President and CEO

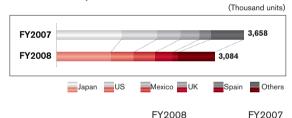
Facts and Figures

Global retail sales volume



	FY2008	FY2007
Global retail (Note 1, 2)		(Thousand units)
Japan	612	721
NAFTA	1,133	1,352
Europe	530	636
Others	1,136	1,061
Total	3,411	3,770

Global vehicle production volume



	112000	112001
Global production (Note 2)		(Thousand units)
Japan	1,050	1,263
US	447	687
Mexico	421	464
UK	341	374
Spain	109	220
Others (Note 3)	716	650
Total	3,084	3,658


Notes: 1. Global retail sales includes sales of vehicles locally assembled with knock down parts.

- 2. Part of others are results of January-December.
- 3. Others include production in Taiwan, Thailand, Philippines, South Africa, Indonesia, China, Brazil and Malaysia.


Consolidated net sales



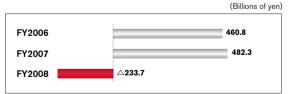
Consolidated operating profit



Consolidated ordinary profit



Consolidated net income



1. Jigyo-Houkoku

1. Business Review of the Fiscal Year 2008

(1) Operations and results

Fiscal 2008 Business Review

Fiscal year 2008 was a challenging year in which Nissan, like all other global automakers, faced a triple threat from the financial crisis, a severe economic recession and the volatility of foreign exchange rates. Despite these threatening circumstances, Nissan ended fiscal year 2008 with results that were better than the forecast that was provided in February 2009. Consolidated net revenues of 8.437 trillion yen were higher than Nissan's third-quarter forecast, and the operating loss of 137.9 billion yen was lower than expected.

Nissan was quick to take actions to adapt to the financial crisis and economic recession. The company is fully mobilized and working toward the recovery of its performance.

FY2008 performance

Fiscal year 2008 sales results came to 3.411 million units, down 9.5% year-on-year.

Nissan had market share gains in North America and China, but losses in Japan and Europe, so overall global market share was stable at 5.5%.

Eight all-new models were launched globally in fiscal year 2008, including the new 370Z and Cube, and there were more than 14 regional product launches.

In Japan, the total industry volume dropped by 11.6% yearon-year as the market plunged in the second half. Sales reached 612,000 units, 15.1% below the previous year. Nissan's market share fell 0.6%, to 13.0%.

In the United States, the company's sales volume dropped by 19.1%, to 856,000 units, and its market share grew from 6.7% to 7.2%, primarily due to the sales of compact cars. Versa and the new 370Z ranked number 1 in market share in their segments.

In Europe, sales reached 530,000 units, decreasing by 16.7%, despite high volumes in Russia and strong sales of Oashqai. The Infiniti brand was introduced in Western Europe. Nissan's European market share fell 0.1%, to 2.7%. In the General Overseas Markets, sales grew 7.1% to 1.136 million units. In China four new models contributed to record-high sales of 545,000 units.

Nissan introduced 11 important new technologies, including a clean diesel engine for lower CO₂ emissions that meet the world's most stringent emissions regulation, an ultra-lowprecious-metal catalyst for lower costs and cleaner emissions, and the new STAR WINGS smart route-guidance navigation system in China.

FY2008 financial performance

Consolidated net revenues decreased 22.1%, to 8.437 trillion yen, due mainly to the negative impacts of volume and mix, foreign exchange and accounting changes.

Consolidated operating profit totaled a negative 137.9 billion yen, due mainly to yen appreciation, the inventory adjustment linked to total industry volume declines in all major markets and the full-year impact of raw material cost increases.

Net income was a negative 233.7 billion yen.

At the end of December 2008, Nissan's net automotive debt totaled 783.5 billion yen. Positive free cash in the fourth quarter led to a halving of net debt, to 387.9 billion yen.

Given the company's declining profitability, as announced at the end of the third quarter, the company will not propose a yearend dividend to its shareholders, resulting in a full-year dividend of 11 yen per share.

(2) Capital Investment

Capital investment on a consolidated basis in fiscal year 2008 ended March 31, 2009, totaled 383.6 billion yen, concentrated on development of new products, safety and environmental technology and on efficiency improvement of the production system.

(3) Funding Activities

Nissan's top priority has been to secure liquidity on a global basis, taking into account the possibility of utilizing all available funding sources, in order to respond to deterioration of global financial markets since the third quarter. Automobile division covered its temporal working capital needs during the fiscal year using commercial paper and shortterm loans, as well as implementing long-term loans from a broad range of banks, including syndicated loans, in order to secure stable funding.

In the sales finance division, Nissan issued long-term and short-term debts, taking their balance into consideration. Like automobile division, the sales finance division prioritized to secure liquidity, as it was also affected by the downturn of global financial markets. As such, Nissan actively utilized securitization of auto loan receivables, as well as straight bonds and bank loans, for long-term funding. Short-term funding was mainly through commercial paper, bank loans and asset-back securities.

(4) Issues and Outlook for the Fiscal Year Ahead

Nissan's global sales are forecast to reach 3.08 million units, a 9.7% decrease from 2008. With a total industry volume assumption of 54 million units, a 13% decrease year-on-year, global market share is expected to rise 0.2% to 5.7%.

In fiscal year 2009, the company will launch eight all-new models globally, with 14 regional product launches. Seventeen new technologies will be commercialized.

In fiscal year 2009, risks involve foreign exchange, distressed suppliers, raw material price rebound and further deterioration of the total industry volume. Opportunities lie in exchange rates and in the hard synergies Nissan will develop with its Alliance partner, Renault.

With the ongoing crisis and volatility in market conditions, Nissan will continue to execute its recovery plan. The plan has two main objectives: to return to positive free cash flow and to positive consolidated operating profit as soon as possible.

Two clear indicators will define the end of the crisis for Nissan: • when global market TIV decline stops; and

• when Nissan's net income after tax returns to positive and the forecast indicates that it will remain positive.

As long as there is a credit issue in the global economy, positive free cash flow will be the leading short-term indicator, but Nissan maintains its long-term vision for the future. The company is balancing short- and long-term objectives in order to maintain viable and prepare for the major evolutions that are occurring in the auto industry.

Nissan is moving forward with its zero-emission leadership strategy. Electric vehicle production plans are on track toward mass-marketing in fiscal year 2012. Nissan's zero-emissions strategy goes beyond the vehicle itself. Taking this new technology to mass production requires building up the necessary infrastructure and securing the economic conditions for success through partnerships with governments and other third parties. With Renault, Nissan is working aggressively to realize its vision for zero-emission mobility.

Quality leadership continues to be a corporate objective. Internal indicators show positive trends, and efforts to improve product and service quality are producing encouraging results in external surveys.

In addition to the normal product lineup renewal, Nissan continues to move forward with its plans for affordable, fuelefficient entry cars. With the launch of the global entry car, Nissan will offer the space, technology and comfort of a Bsegment vehicle with the fuel efficiency and overall cost of ownership of an A-segment vehicle. Nissan's first global entry car will be produced in Thailand at the end of fiscal year 2009.

Nissan will continue to focus on emerging markets and is well positioned to grow in those markets when economic growth resumes and demand rises.

 In Brazil, Nissan will introduce the whole Livina family as well as flex-fuel technology for Tiida and Sentra in 2009.

 The plant in St. Petersburg, Russia, will begin local production in June 2009, starting with Teana.

 In India, the Chennai plant will open in 2010 with the start of production of the global entry car.

 In China, Nissan's Light Commercial Business continues to expand. Production has begun at the new engine plant in Shiyan, the launch of the NT400 Cabstar will be in mid-2009, and the launch of a new assembly plant in Zhengzhou will come in 2010.

 In the Middle East, Nissan sales have grown by 12% in a market that was up 4%. With the new Patrol to be launched at the end of fiscal year 2009, Nissan will redefine the boundaries of the large SUV segment. Nissan has a competitive advantage in the Alliance with Renault. Economies of scale are vital to enable companies to get through the crisis and still invest in tomorrow's technologies. Nissan and Renault have a solid partnership built upon 10 years in the Alliance, making it possible to go on to a new stage of strengthening and extending synergies between the two companies.

Against the backdrop of the current financial crisis and economic recession, the Alliance will be used as a priority lever to counter the crisis and prepare for the future. A plan is being developed to accelerate synergies that will generate 180 billion yen of free cash flow for the Alliance in 2009.

(5) Financial Performance Highlights

	(Billio	ons of yen, e	cept per sha	are amounts)
	FY2005	FY2006	FY2007	FY2008
Net sales	9,428.3	10,468.6	10,824.2	8,437.0
Net income	518.1	460.8	482.3	(233.7)
Net income per share [Yen]	126.94	112.33	117.76	(57.38)
Total assets	11,481.4	12,402.2	11,939.5	10,239.5
Net assets	3,088.0	3,877.0	3,849.4	2,926.1
Net assets per share [Yen]	753.40	862.29	860.17	644.60

Notes: 1. () indicates a loss.

2. Net income per share has been calculated on the basis of the average number of shares outstanding during each term; net assets per share have been calculated based on the total number of shares outstanding at each business year-end. The total number of shares outstanding has been deducted the amount corresponding to the equity of Renault shares held by the Company.

(6) Principal Group Companies

Company name Main business	Location	Capital [millions]	% ratio of issued shares
Calsonic Kansei Corporation Manufacture/sale of auto parts	Saitama Prefecture	¥41,456	40.7
JATCO Ltd. Manufacture/sale of auto parts	Shizuoka Prefecture		75.0
Nissan Financial Services Co., Ltd. Leasing and financing of vehicles	Chiba Prefecture	¥16,388	100.0
Aichi Machine Industry Co., Ltd. Manufacture/sale of auto parts	Aichi Prefecture	¥8,518	41.4
Nissan Shatai Co., Ltd. Manufacture/sale of vehicles and auto parts	Kanagawa Prefecture		42.6
Nissan Finance Co., Ltd. Financial service for group companies	Tokyo	¥2,491	100.0

Company name Main business	Location	Capital [millions]	% ratio of issued shares
Nissan Kohki Co., Ltd. Manufacture/sale of auto parts	Kanagaw Prefectur		97.7
Nissan Network Holding Co., Ltd. Business management of the domestic sales network as well as selling, purchasing, leasing and entrusted management of real estate	Tokyo	¥90	(100.0)
Nissan Prince Osaka Motor Sales Co., Ltd. Sale of vehicles and auto parts	Osaka	¥90	(100.0)
Nissan Prince Tokyo Motor Sales Co., Ltd. Sale of vehicles and auto parts	Tokyo	¥95	(100.0)
Nissan North America, Inc. Headquarters for North American operations Manufacture/sale of vehicles and auto parts	USA	US\$1,792	100.0
Nissan Motor Acceptance Corporation Retail and wholesale vehicle financing in the U.S.	USA	US\$ 500	(100.0)
Nissan Forklift Corporation, North America Manufacture/sale of industrial machiner industrial engines and parts		US\$ 34	100.0
Nissan Technical Center North America, Inc. Vehicle R&D, evaluation, certification	USA	US\$ 16	(100.0)
Nissan Canada, Inc. Sales of vehicles and auto parts, Retails vehicle financing in Canada	Canada	C\$ 68	(100.0)
Nissan Mexicana, S.A. de C.V. Manufacture/sale of vehicles and auto parts	Mexico	Peso 17,056	(100.0)
Nissan Motor Manufacturing (UK) Ltd. Manufacture/sale of vehicles and auto parts, vehicle R&D, evaluation, certification	UK	£ 250	(100.0)
Nissan Motor (GB) Ltd. Sales of vehicles and auto parts	UK	£ 136	(100.0)
Nissan Europe S.A.S. Holding company for European subsidiaries and pan-European operational support	France I	Euro 1,626	100.0
Nissan International, S.A. Management of European sales and manufacturing operations	Switzerland	Euro 37	(100.0)
Nissan Motor Ibérica, S.A. Manufacture/sale of vehicles and auto parts	Spain	Euro 726	(99.8)
Nissan Motor Co. (Australia) Pty. Ltd. Sale of vehicles and auto parts	Australia	A\$ 290	(100.0)
 Notes: 1. () indicates that the figure inclu 2. Nissan Network Holding Co., Ltd. is its more materiality. 3. In considering domestic sales comp Motor Sales Co., Ltd. is included in F Nissan Motor Co., Ltd. is excluded fin 4. Capital of Nissan International, SJ. 	anies by net s Principal Grou om Principal C	incipal Group C ales, Nissan Prir p Companies ar Group Compani	nce Osaka nd Aichi es.
reinforce its financial condition.		2 m ··· ··	

 The company concludes a tie-up contract for broad automotive business alliance including capital participation with Renault.

(7) Principal Business Operations

The Nissan group consists of Nissan Motor Co., Ltd, subsidiaries, affiliates and other associated companies.

Its main business includes sales and production of vehicles, forklifts, marine product and related parts. And also the Nissan group provides various services accompanying its main business, such as logistics and sales finance.

(8) Principal Offices, Facilities and Factories

1) Nissan Motor Co., Ltd.

Registered Head Office: 2, Takara-cho, Kanagawa-ku,

Yokohama, Kanagawa Prefecture

Office / Facility / Factory	Location
Corporate Headquarters	Tokyo
Yokohama Plant	Kanagawa Prefecture
Oppama Plant, Wharf and Central Engineering Laboratories	Kanagawa Prefecture
Tochigi Plant	Tochigi Prefecture
Kyushu Plant and Kanda Wharf	Fukuoka Prefecture
Iwaki Plant	Fukushima Prefecture
Zama Operation Center	Kanagawa Prefecture
Nissan Technical Center	Kanagawa Prefecture
Hokkaido Proving Ground	Hokkaido
Sagamihara Parts Center	Kanagawa Prefecture
Honmoku Wharf	Kanagawa Prefecture

2) Nissan Group Companies

For an outline of the Group Companies, please refer to (6) Principal Group Companies, stated above.

(9) Employee Information

Number of employees	Change from the end of the previous year
155,659 (20,107)* ¹	(3,568)* ²

Notes: 1. Number of employees represents employee head count.

()*1 indicates a part-time worker (not included in number of employees).
 2. ()*2 indicates a decrease.

(10) Major Lenders

Amount	t of outstanding loan [¥ billions]
Mizuho Corporate Bank, Ltd.	445.9
Mitsui Sumitomo Banking Corporation	169.1
The Bank of Tokyo-Mitsubishi UFJ, Ltd.	161.2
The Sumitomo Trust & Banking Co., Ltd.	110.3
Japan Bank for International Cooperation	83.7
Shinsei Bank, Limited	79.8
Mitsubishi UFJ Trust and Banking Corporation	70.0
Development Bank of Japan, Inc.	60.5
Resona Bank, Limited	60.0

2. Share Data

(1) Total number of shares authorized to be issued 6,000,000,000

(2) Total number of shares to be issued

	4,520,715,112
(3) Number of shareholders	320,094
(an increase of 68,062 compared	with the previous
fiscal vear-end)	

(4) Principal Shareholders

	Number of shares [thousands]
Renault	2,004,000
Japan Trustee Services Bank Ltd. (Trust 4G)	160,247
Japan Trustee Services Bank Ltd. (Trust)	130,681
The Master Trust Bank of Japan, Ltd. (Trust)	93,164
Nippon Life Insurance Company	93,000
Tokyo Marine Nichido Fire Insurance Company	70,076
Sompo Japan Insurance Inc.	63,528
The Dai-ichi Mutual Life Insurance Company	44,500
Mellon Bank N.A. as Agent for Its Client	
Mellon Omnibus US Pension	43,878
State Street Bank and Trust Company	42,355
Nata Nissan Mater California halafaha tura sun ataulu	of 107 105 the surger of

Note: Nissan Motor Co., Ltd. has held the treasury stock of 137,185 thousand shares.

3. Shinkabu-Yoyakuken (Stock Options)

Status of Shinkabu-Yoyakuken to be granted during FY2008

- Nissan Motor Co., Ltd. 7th Shinkabu-Yoyakuken
 - Total number of Shinkabu-Yoyakuken 36.200
 - Type and number of shares to be issued upon exercise of Shinkabu-Yoyakuken 3,620,000 shares of common stock of the Company
 - (100 shares per Shinkabu-Yoyakuken)
 - Issue price of Shinkabu-Yoyakuken
 Free
 - Exercise price of Shinkabu-Yoyakuken
 97,500 yen per Shinkabu-Yoyakuken
 - Exercise period of Shinkabu-Yoyakuken
 On and after May 17, 2010 (Japan Time) and up to April 23, 2018 (Japan Time)
 - Conditions for exercise of Shinkabu-Yoyakuken
 - The holder of Shinkabu-Yoyakuken (hereinafter "Shinkabu-Yoyakuken Holder") has been employed continuously by the Company, subsidiaries or affiliates of the Company or continuously retained a proxy relationship until the day when Shinkabu-Yoyakuken is exercisable.
 - 2) Shinkabu-Yoyakuken Holder has achieved individually established business targets, etc. Additionally, details of the above-mentioned conditions and other conditions shall be as stipulated in Shinkabu-Yoyakuken Allotment Agreement that is to be made and entered into by and between the Company and Shinkabu-Yoyakuken Holder pursuant to a resolution of the Board of Directors Meeting of the Company.
 - Classification of the number of Shinkabu-Yoyakuken granted to the employees of the Company and the officers of the subsidiaries of the Company

	Number of grantees of Shinkabu-Yoyakuken	Number of Shinkabu-Yoyakuken
Employees of the Company	121	36,200

4. Directors and Statutory Auditors

(1) List of Directors and Statutory Auditors

Officer	Responsibilities and Representative Positions at Other Companies
President and CEO	
Carlos Ghosn*	President and Chief Executive Officer of Renault Director of Alcoa, Inc. President and Chairman of Renault-Nissan B.V.
Directors	
Toshiyuki Shiga*	External and Government Affairs, Intellectual Asset Management, Design, Brand Management, Corporate Governance, Global Internal Audit
	Director of Nissan North America, Inc. Director of Renault-Nissan B.V.
Hiroto Saikawa	Region: Japan, Asia Pacific, Industrial Machinery, Marine, Administration for AFLs, Purchasing, Sourcing breakthrough
	Director of Renault Chairman of Nissan (China) Investment Co., Ltd.
Mitsuhiko Yamashita	Research and Development, TCSX (Total Customer Satisfaction Function)
	Chairman of Nissan Technical Center North America, Inc. Director of Renault-Nissan B.V.
Carlos Tavares	Region: Americas
	President and Chairman of Nissan North America, Inc. Chairman of Nissan Design America, Inc.
Hidetoshi Imazu	Manufacturing, SCM, Supply Chain Breakthrough
	Chairman of Nissan International, S.A. Director of Renault-Nissan B.V.
Tadao Takahashi Shemaya Levy	Chairman of Aichi Machine Industry Co., Ltd.
Patrick Pelata	Chief Operating Officer of Renault Director of Renault-Nissan B.V.

Statutory Auditors

Masahiko Aoki#	Full time
Takeo Otsubo	Full time
Toshiyuki Nakamura	Full time
Takemoto Ohto#	

Notes: 1. * indicates a representative director.

2. Shemaya Levy is outside director.

- Takeo Otsubo, Toshiyuki Nakamura and Takemoto Ohto are outside statutory auditors.
- # indicates Statutory Auditors newly elected at the 109th Ordinary General Meeting of Shareholders, held on June 25th, 2008.

5. During the fiscal year (FY2008) , the following Director and Statutory	
Auditors retired from the Company.	

Position at Time of Leaving	Name	Responsibilities at Time of Leaving	Date of Leaving
Director*	Itaru Koeda		June 25, 2008 (resigned)
Statutory Auditor	Hisayoshi Kojima	Full time	June 25, 2008 (resigned)
Statutory Auditor	Haruo Murakami		June 25, 2008 (expired)

Note: * indicates a representative director.

(2) Amount of Compensation Paid to Directors and Statutory Auditors

Directors

10 members 2,581 million yen (including 2 million yen paid to one Outside Director)

- Statutory Auditors 6 members 91 million yen (including 65 million yen paid to four Outside Statutory Auditors)
- Notes: 1. In addition to the above, the Company paid 277 million yen to Director (1 person) who resigned during FY08, and 72 million yen to Statutory Auditors (2 persons, including 13 million yen paid to one Outside Statutory Auditor) who resigned during FY08, as retirement allowance based upon the resolution of the 108th Ordinary General Meeting of Shareholders held on June 20, 2007.
 - 2. In addition to the above, the Company granted 6 Directors, based upon the resolution at the 108th Ordinary General Meeting of Shareholders on June 20, 2007, Share Appreciation Rights ("SAR") equivalent to 6,000,000 common shares of the Company within 6,000,000 shares equivalent rights approved by the above-mentioned resolution. (As a reference, the fair value of SAR are calculated to be 153 yen per share.) The number of exercising SAR would vary within the limit of 6,000,000 shares equivalent rights and will be finally determined based upon performance level of the grantees.

(3) Information on Outside Officers

1) Concurrently service of Outside Officers of other

companies

	Company name	Position
Shemaya Levy, Director	Renault España (Spain) Segula Technologies Group (France)	Supervisory Board Member
	SAFRAN Group (France) AEGON N.V. (Netherlands) TNT N.V. (Netherlands)	

2) Principal Activities

	Principal Activities
Shemaya Levy, Director	His attendance rate at Board of Directors' Meeting is 80% and has spoken at almost all of the meetings.
Takeo Otsubo, Statutory Auditor	He attended at all of Board of Directors' Meetings and all of Statutory Auditors' Meetings. At Board of Directors' Meetings, he has spoken as necessary.
Toshiyuki Nakamura, Statutory Auditor	He attended at all of Board of Directors' Meetings and all of Statutory Auditors' Meetings. At Board of Directors' Meetings, he has spoken as necessary.
Takemoto Ohto, Statutory Auditor	He attended at all of Board of Directors' Meetings and all of Statutory Auditors' Meetings after having taken office as Statutory Auditor. At Board of Directors' Meetings, he has spoken as necessary.

The above four outside officers have entered into an agreement with the Company limiting their liability as prescribed in Article 423, Paragraph 1 of the Company Law and pursuant to said agreement the liability limit will be 5 million yen or the statutory minimum limit, whichever is higher.

5. Status of Independent Auditors

(1) Name of independent auditors

Ernst & Young ShinNihon LLC

Note: Effective July 1, 2008, Ernst & Young ShinNihon became a Limited Liability Auditing Firm and changed firm's name to Ernst & Young ShinNihon LLC.

(2) Fees paid to the independent auditors regarding the current business year

1) Fees paid to the independent auditors regarding the current business year

482 million yen

2) Of the amount shown in 1), fees for audits of the financial statements and other assurance services to be paid by the Company and subsidiaries to the independent auditors

1,154 million yen

- Notes: 1. Because the audit engagement contract between the Company and the independent auditors does not separately specify the fees for i) audits required by the Company Law and ii) audits required by the Financial Instruments and Exchange Law, the total fees for those audits have been disclosed.
 - The company paid the fees to the independent auditors for the advice on the internal controls over the financial reporting that are not the services defined in Article 2, Paragraph 1 of the Certified Public Accountants Law of Japan.
- 3) All the overseas subsidiaries included in "(6) Principal Group Companies" in "1. Business Review of the Fiscal Year 2008" are audited by audit firms other than Ernst & Young ShinNihon LLC.

(3) Policy concerning the decision to dismiss or to deny reappointment of independent auditor

The Board of Statutory Auditors, by unanimous agreement, will dismiss the independent auditors, when confirmed that the independent auditors falls under any item of paragraph 1, Article 340 of the Company Law.

Additionally, in the event of other cases where his/her retention as independent auditors is deemed to be detrimental to the Company, the Board of Directors will propose, with the agreement of the Board of Statutory Auditors, or as requested by the Board of Statutory Auditors, to dismiss or deny reappointment to the Ordinary General Meeting of Shareholders.

- 6. Business Management Systems, Processes and Internal Controls
 - Systems to ensure compliance of directors' activities to laws and articles of associations, and other systems to ensure proper and legitimate business activities

The Board of Directors of Nissan determined Nissan's systems and policies to ensure appropriate management and execution of Nissan's business, which is outlined below.

- (1) Systems to ensure efficient execution and management of business activities by the directors
- Nissan has the Board of Directors, which decides material business activities of the company and checks on the activities of the individual directors. In addition, statutory auditors who comprise the board of auditors audit the activities of the directors.
- 2) Nissan's Board of Directors is relatively small, so it is structured with a transparent and logical system of delegation is implemented, by which the authority to perform business activities are properly delegated to corporate officers and other employees.
- 3) Nissan uses a proven system of Executive Committee where key issues such as business strategies, are reviewed and discussed, as well as Operations Committee where operational business decisions are reviewed and discussed.
- For review and discussion of the regional and specific business area operations, Nissan utilizes Management Committees.
- 5) In order to promote cross functional activities, cross functional teams—CFTs—are organized. CFTs detect problems and challenges and propose solutions to line organizations.
- 6) Nissan implements an objective and transparent Delegation of Authority procedure for the purpose of speeding up and clarifying the decision making processes as well as ensuring consistent decisions.
- Nissan ensures an efficient and effective management of its business by determining and sharing management policy and business direction

through establishment of the mid-term management plan and the annual business plan.

- (2) Systems to ensure compliance of employees' and directors' activities with laws and articles of associations
- Nissan implements "Global Code of Conduct", which explains acceptable behaviors of all employees working at Nissan group companies worldwide and promotes understanding by them.
- 2) In order to ensure rigorous and strict compliance with the code of conduct, Nissan and its group companies offer education programs such as the e-learning system.
- 3) With regard to members of the Board of Directors as well as corporate officers of Nissan, Nissan establishes "Guidance for Directors and Corporate Officers regarding Compliance", which explains the acceptable behaviors of the members of the Board of Directors and the corporate officers.
- 4) Nissan stands firm and take appropriate actions against anti-social forces or groups. If any director, officer or employee is approached by such forces or groups, the said individual shall promptly report such matter to his/her superiors and specific committee, and shall follow their instructions.
- 5) If any director, officer or employee is, directly or indirectly, exposed or threatened to commit an illegal or criminal action such as fraud or blackmail during the course of business activities, the said individual shall act resolutely against it, and he/she shall promptly report such matter to his/her superiors and specific committee, and shall follow their instructions.
- 6) For the purpose of monitoring and ensuring compliance with the code of conduct, Nissan establishes the "Global Compliance Committee".
- 7) Nissan implements the "Easy Voice System" by which the employees are able to submit their opinions, questions and requests freely and directly to Nissan management.

- 8) Nissan is committed to continually implementing relevant company rules. Examples include "Global Rules for the Prevention of Insider Trading" and the "Rules for the Protection of Personal Information". The company continually offers education programs to employees as part of its program to promote the understanding and compliance with such corporate rules.
- 9) Nissan is committed to improve and enhance the internal control systems to ensure accuracy and reliability of its financial reports in accordance with the Financial Instruments and Exchange Law together with its related rules and standards.
- 10) Nissan establishes a department specialized in internal audit for the purpose of regularly monitoring Nissan and group companies' business and their compliance with laws, articles of associations and corporate ethics.

(3) Rules and systems for proper management of risk and loss

- Nissan minimizes the possibility of occurrence of risks and, if they occur, mitigate the magnitude of losses by sensing such risks as early as possible and implementing appropriate countermeasures. In order to achieve such objective, Nissan and its group companies implement the Global Risk Management Policy.
- 2) Management of material company-wide risks are assigned mainly to each of the members of the Executive Committee, who are responsible to monitor, manage and implement necessary measures such as preparing relevant risk management manuals.
- 3) Concerning the management of other specific business risks beyond those supervised directly by the Executive Committee, they are handled by each manager in the business function who will evaluate, prepare and implement the necessary measures to minimize such risks.

- (4) Systems to ensure accurate records and the retention of information of directors' execution of business
- Nissan prepares full and accurate minutes of meetings of the Board of Directors in accordance with laws and the board regulations and ensures they are retained and managed in a secure environment.
- 2) In performing business activities by various divisions and departments, matters to be decided pursuant to Delegation of Authority are decided by either electronic system or written documents, and are stored and retained either electronically or in writing.
- 3) While the departments in charge are responsible for proper and strict retention and management of such information, directors, statutory auditors and others have access to any records as required for the purpose of performing their business activities.
- 4) In line with the Information Security Policy, Nissan endeavors to enhance proper and strict retention and management of information and to prevent improper use of information and unintended disclosure of such information.
- (5) Systems to ensure proper and legitimate business activities of the Group companies
- Nissan establishes various Management Committees which are trans-group organizations in order to ensure proper, efficient and consistent group management.
- 2) In Management Committee meetings, Nissan provides group companies with important information and shares with them management policies; this ensures that the business decisions of all group companies are made efficiently and effectively.
- The group companies implement an objective and transparent Delegation of Authority procedures.
- 4) Group companies implement each company's code of conduct in line with the Global Code of Conduct and establish compliance committee of each company and ensure full compliance with all laws and our corporate code of conduct. The Global

Compliance Committee regularly monitors these companies and works to ensure further strict compliance with laws, articles of association and corporate behavior. In addition, group companies implement the easy voice system which ensures that employees are able to directly communicate to the group company or to Nissan directly their opinions, questions, and requests.

- 5) The internal audit department of Nissan periodically carries out local audits on the business of group companies for the purpose of monitoring and confirming legal compliance, relevant articles of association as well as management of business risks. Major group companies establishes their own internal audit departments and perform internal audits under the supervision of Nissan's internal audit department.
- 6) Nissan's statutory auditors and group companies' statutory auditors have periodic meetings to share information and exchange opinions from the viewpoint of consolidated management for the purpose of ensuring effective auditing of group companies.

(6) Organization of employee(s) supporting statutory auditors, and systems showing their independence from the directors

- Nissan has an auditors office to support the activities of the statutory auditors. Dedicated manager(s) is assigned and performs his/her duties under the supervision and responsibility of the statutory auditors.
- 2) The statutory auditors make appraisal of dedicated manager's performance, and his/her move to another department and his/her disciplinary action are subject to prior approval of the board of auditors.

(7) Systems by which directors and employee report business issues to the statutory auditors

1) The statutory auditors determine their annual audit plan and perform their audit activities in accordance with that plan. The annual audit plan includes schedules of reports by various divisions. Directors and employees make reports in accordance with the annual audit plan.

- 2) When directors and employees detect any incidents which gives or could give a materially negative impact to Nissan, they are required to immediately report such incidents to the statutory auditors.
- 3) In addition, directors and employees are required to make an ad-hoc report to the statutory auditors regarding the situation of business activities when so requested.
- 4) The internal audit department periodically reports to the statutory auditors its internal audit plan and the results of the internal audits performed.

(8) System to ensure effective and valid auditing by the statutory auditors

- At least 50% of the statutory auditors are external auditors to ensure effective and independent auditing. The statutory auditors hold periodical meetings in order to exchange and share information and their respective opinions. Ad-hoc meetings are also held whenever deemed necessary.
- The statutory auditors have periodical meetings with representative directors (including the President) and exchange views and opinions.

2. Consolidated Balance Sheet

(As of March 31, 2009) (in millions of yen, () indicates loss or minus) The following information has been prepared in accordance with accounting principles generally accepted in Japan.

Assets 6327 Current assets 6327 Trade notes and accounts receivable 42900 Securities 12690 Merchandise and finished goods 49843 Work in process 11877 Raw materials and supplies 14284 Deferred tax assets 22655 Other 49224 Allowance for doubtful accounts 69867 Total current assets 527931 Fixed assets 527933 Property, plant and equipment 64859 Machinery, equipment and vehicles 21496 Land 65837 Construction in progress 147,11 Other 455,57 Investments and other assets 1672 Investments and other assets 6489,97 Labilities 2030 Deferred tax assets 642,98 Total investments and other assets 642,99 Total fixed assets 642,99 Current liabilities 113,33 Other 124,9801 Total investments and other assets<	erally accepted in Japan. Accounts	Amount
Cash on hand and in banks 6927 Trade notes and accounts receivable 42900 Securities 12654 Merchandise and finished goods 49844 Work in process 11877 Raw materials and supplies 14288 Deferred tax assets 22655 Other 49224 Allowance for doubtful accounts 69867 Fixed assets 527931 Property, plant and equipment 6889.7 Machinery, equipment and vehicles 2,149,60 Land 6888.7 Construction in progress 147,11 Other 45555 Investment sand other assets 1672 Investment sand other assets 1622 Investment sand other assets 6828.9 Other 251,91 Total investments and other assets 682.9 Investment sand other assets 622.9 Cornert liabilities 621.91 Total fixed assets 623.90 Current liabilities 621.91 Total assets 623.92 Current portion of long-term borrowings 660.92 Current liabilities 621.91 Total assets 623.91 Conde sand accounts payable 621.91 Shor		, unount
Trade notes and accounts receivable 4290 Sales finance receivables 2,710,22 Securities 126,94 Merchandise and finished goods 498,44 Work in process 118,77 Raw materials and supplies 142,83 Deferred tax assets 226,55 Other 492,44 Allowance for doubtful accounts (98,67) Total current assets 52,773,37 Property, plant and equipment 666,99 Machinery, equipment and vehicles 2,149,63 Land 668,877 Construction in progress 147,117 Other 4110,00 Investments and other assets 662,28 Investment securities 300,57 Long-term loans receivable 23,00 Deferred tax assets 663,28 Total investments and other assets 662,28 Total investments and other assets 662,28 Total investments and other assets 662,28 Total investments and other assets 622,94 Cormerci tappers 633,11 Current portion of bonds 220,80 Current portion of bonds 220,80 Current portion of bonds 220,81 Curenet vax liabilities 11,92 <t< td=""><td>Current assets</td><td></td></t<>	Current assets	
Seles finance receivables 2.710.27 Securities 126,90 Merchandise and finished goods 498,41 Work in process 118,77 Raw materials and supplies 142,81 Deferred tax assets 226,57 Other 492,44 Allowance for doubtful accounts (98,67 Total current assets 5.773,31 Fixed assets 5.773,31 Property, plant and equipment 668,97 Machinery, equipment and vehicles 2,149,65 Land 688,77 Construction in progress 147,11 Other 455,51 Total property, plant and equipment 4,110,00 Intangible fixed assets 167,22 Investments accurities 300,57 Long-term loans receivable 23,00 Deferred tax assets 662,93 Total investments and other assets 662,93 Total investments and other assets 10,23,95 Labilities 10,23,95 Current liabilities 10,23,95 Current portion of long-term borrowings 670,44 Current portion of long-term borrowings 770,44 Current portion of long-term borrowings 71,37 Current portion of long-term borrowings 71,37	Cash on hand and in banks	632,714
Seles finance receivables 2.710.27 Securities 126,90 Merchandise and finished goods 498,41 Work in process 118,77 Raw materials and supplies 142,81 Deferred tax assets 226,57 Other 492,44 Allowance for doubtful accounts (98,67 Total current assets 5.773,31 Fixed assets 5.773,31 Property, plant and equipment 668,97 Machinery, equipment and vehicles 2,149,65 Land 688,77 Construction in progress 147,11 Other 455,51 Total property, plant and equipment 4,110,00 Intangible fixed assets 167,22 Investments accurities 300,57 Long-term loans receivable 23,00 Deferred tax assets 662,93 Total investments and other assets 662,93 Total investments and other assets 10,23,95 Labilities 10,23,95 Current liabilities 10,23,95 Current portion of long-term borrowings 670,44 Current portion of long-term borrowings 770,44 Current portion of long-term borrowings 71,37 Current portion of long-term borrowings 71,37	Trade notes and accounts receivable	429,078
Securities 1263 Merchandise and finished goods 498,43 Work in process 118,73 Raw materials and supplies 142,83 Deferred tax assets 226,55 Other 492,44 Allowance for doubtful accounts (98,67 Total current assets 5,279,33 Fixed assets 668,9,4 Buildings and structures 668,9,4 Machineny, equipment and vehicles 2,149,66 Land 688,7 Construction in progress 147,11 Other 4100,0 Investments and other assets 1162,2 Investments and other assets 300,57 Long-term loans receivable 23,0 Deferred tax assets 662,8 Total investments and other assets 662,98 Total investments and other assets 682,98 Total investment and other assets 622,91 Current liabilities 102,39,5 Uring the portion of long-term borrowings 67,70,44 Commercial papers 63,311 Current liabilitie	Sales finance receivables	
Merchandise and finished goods 496,41 Work in process 118,77 Raw materials and supplies 122,85 Deferred tax assets 226,55 Other 429,44 Allowance for doubtful accounts (98,67 Total current assets 5,279,33 Fixed assets 5,279,33 Properly, plant and equipment 688,97 Buildings and structures 688,97 Construction in progress 147,11 Other 455,55 Total properly, plant and equipment 14110.00 Intragible fixed assets 167,22 Investment securities 300,57 Long-term loans receivable 226,93 Other 226,93 Total properly, plant and equipment 167,22 Investments and other assets 162,22 Investment securities 300,57 Long-term loans receivable 226,94 Other 225,94 Total assets 162,22 Total investments and other assets 682,82 Total investments and other assets 162,23 Current loalities 10,23,9,5 Current industries 24,96,61 Total fixed assets 17,37 Accured tax liabilities 19,82		
Work in process 118.77 Raw materials and supplies 142.83 Deferred tax assets 226.55 Other 492.44 Allowance for doubtful accounts (98.67 Total current assets 52.79.33 Fixed assets 52.79.33 Construction in progress 114.71.11 Other 4110.00 Intragible fixed assets 167.22 Investments and other assets 167.22 Investment securities 300.57 Long-term loans receivable 23.00 Deferred tax assets 662.28 Total investments and other assets 682.81 Total investments and other assets 682.82 Total investments and accounts payable 661.93 Total investments and accounts payable 662.19 Short-term borrowings 663.94 Current portion of long-term borrowings 673.91 Current portion of long-term borrowings 71.33 Accrued expenses 4452.01 Deferred tax iabilities 71.33 Accrued expenses 4452.01 Deferred tax iabilitie		
Raw materials and supplies 142,83 Deferred tax assets 226,5 Other 429,24 Allowance for doubful accounts (98,67 Total current assets 52,79,31 Fixed assets 52,79,31 Property, plant and equipment 668,9,9 Machinery, equipment and vehicles 2,149,66 Land 668,29 Construction in progress 147,11 Other 455,52 Total property, plant and equipment 4,1100,01 Intangible fixed assets 167,2 Investments and other assets 300,57 Long-term loans receivable 230,05 Other 251,91 Allowance for doubful accounts (600,00,00,00,00,00,00,00,00,00,00,00,00,		
Deferred tax assets 226,5 Other 492,4 Allowance for doubtful accounts (88,77) Total current assets 5,279,31 Fixed assets 5,279,31 Property, plant and equipment 668,94 Land 688,71 Construction in progress 147,11 Other 410,000 Total property, plant and equipment 4,110,00 Intragible fixed assets 167,22 Investment scurities 300,57 Long-term loans receivable 23,00 Deferred tax assets 662,28 Total fixed assets 113,33 Other 251,91 Allowance for doubtful accounts 662,28 Total fixed assets 622,85 Total fixed assets 622,85 Total fixed assets 622,85 Total assets 622,85 Total fixed assets 622,85 Current liabilities 622,85 Current liabilities 622,85 Current liabilities 622,85 Current liabilities 623,87 Current liabilities 623,87 Current variabilities 633,11 Current variabilities 71,37 Cotal current liabilities 71,37		
Other 492,41 Allowance for doubtful accounts (98,67) Total current assets 5,279,31 Fixed assets 5,279,31 Property, plant and equipment 668,9. Machinery, equipment and vehicles 2,149,66 Land 6683,9. Construction in progress 147,11 Other 4455,51 Total property, plant and equipment 4,110,00 Intangible fixed assets 167,22 Investments and other assets 300,57 Long-term loans receivable 23,00 Deferred tax assets 113,33 Other 251,93 Allowance for doubtful accounts (6000) Total investments and other assets 662,28 Total investments and other assets 662,39 Total investments and other assets 663,91 Current liabilities 10,239,51 Total investments and other assets 660,91 Current liabilities 110,239,51 Current liabilities 112,239,51,31 Current liabilities 112,239,51,31		
Allowance for doubtful accounts (98,67) Total current assets 5,279,31 Fixed assets 5,279,31 Property, plant and equipment 668,94 Land 688,77 Construction in progress 147,11 Other 455,55 Total property, plant and equipment 4,110,0 Intragible fixed assets 167,27 Investments and other assets 300,57 Long-term loans receivable 23,00 Deferred tax assets 682,87 Total investments and other assets 682,87 Total investments and accounts payable 621,91 Short-term borrowings 660,91 Current portion of long-term borrowings 770,44 Current portion of long-term borrowings 71,37 Accrued expenses 452,00 Deferred tax liabilities 117,17 Accrued varianty costs 79,88 Other 127,17 Total current liabilities 198,55 Long-term liabilities 197,61 Accrued varianty costs		
Total current assets 5,279,33 Fixed assets 668,9,0 Machinery, equipment and vehicles 2,146,0 Land 668,7,7 Construction in progress 14,7,11 Other 4455,5 Total property, plant and equipment 4,110,0 Intrangible fixed assets 167,2 Investment securities 300,5' Long-term loans receivable 23,00,5' Deferred tax assets 113,33 Other 25,19,1 Allowance for doubtful accounts 668,28 Total investments and other assets 662,88 Total investments and other assets 662,89 Current liabilities 10,233,55 Current liabilities 220,80 Current liabilities 220,80 Current portion of long-term borrowings 770,44 Current liabilities 117,37 Accrued expenses 452,00 Lease obligations 117,00,00 Lease obligations 105,55 <		
Fixed assets 1.1 Buildings and structures 668,9/4 Machinery, equipment and vehicles 2,149,68 Land 668,7/1 Construction in progress 147,11 Other 4,1100/1 Intragible fixed assets 167,2 Investment securities 300,67 Long-term loans receivable 23,0 Deferred tax assets 21,19,13 Other 25,19,13 Allowance for doubtful accounts 662,28 Total fixed assets 10,239,5 Liabilities 622,81 Total fixed assets 10,239,5 Liabilities 622,91 Current portion of long-term borrowings 660,91 Current portion of long-term borrowings 671,91 Current portion of londs 220,08 Lease obligations 71,37 Accrued expenses 452,00 Lease obligations 11,70,00 Lease obligations 10,70,00 Lease obligations 10,70,00 Lease obligations 10,70,00 Lease obligations 10,70,00 Lease oblig		
Property, plant and equipment 668,94 Buildings and structures 668,94 Machinery, equipment and vehicles 2,149,65 Land 668,97 Construction in progress 147,11 Other 4,110,00 Intragible fixed assets 167,2 Investment securities 300,57 Long-term loans receivable 23,00 Deferred tax assets 682,81 Other 22,194 Allowance for doubtful accounts 660,92 Total investments and other assets 682,81 Other 22,194 Allowance for doubtful accounts 660,92 Current liabilities 10,239,52 Current portion of long-term borrowings 770,44 Current portion of bonds 22,028 Lease obligations 71,37 Accrued expenses 452,01 Deferred tax liabilities 171,37 Accrued rex liabilities 171,37 Accrued varianty costs 79,88 Other 147,17 Total current liabilities 199,553 Long-term liabilities 199,553 Deferred tax liabilities 199,553 Deferred tax liabilities 199,553 Other 171,373 <t< td=""><td></td><td>5,279,382</td></t<>		5,279,382
Buildings and structures 6689.4 Machinery, equipment and vehicles 2,149,63 Land 6887.7 Construction in progress 147,11 Other 4100.0 Intangible fixed assets 167.2 Investments and other assets 300,57 Long-term loans receivable 23.0 Deferred tax assets 113.33 Other 261.91 Allowance for doubtful accounts 668.9.4 Investments and other assets 682.8.2 Total investments and other assets 682.8.2 Total assets 10.239.5. Liabilities 10.239.5. Current liabilities 60.93 Current portion of long-term borrowings 673.41 Commercial papers 633.11 Current portion of long-term borrowings 71.73 Accrued expenses 452.00 Deferred tax liabilities 118 Lase obligations 115.5.5 Deferred tax liabilities 118 Cong-term liabilities 3988.61 Long-term borrowings 17.02,00 Lease obligations 1105.5.5 Deferred tax liabilities 198.5 Donds 199.5 Long-term borrowings 100,21.1		
Machinery, equipment and vehicles 2,149,68 Land 688,77 Other 4,150,55 Total property, plant and equipment 4,110,00 Intragible fixed assets 167,2 Investment securities 300,57 Long-term loans receivable 23,00 Deferred tax assets 113,33 Other 251,91 Allowance for doubtful accounts 66,00 Total investments and other assets 682,89 Total investments and other assets 682,89 Total investments and other assets 682,89 Current liabilities 102,39,5 Current portion of long-term borrowings 660,91 Current portion of long-term borrowings 660,91 Current portion of long-term borrowings 71,37 Accrued expenses 4150,01 Deferred tax liabilities 19 Accrued expenses 455,51 Dong-term liabilities 3988,61 Long-term liabilities 3988,61 Long-term liabilities 3988,61 Long-term liabilities 3988,61 Long-term liabilities 19,92 Deferred tax liabilities 19,93 Cormer of a liabilities 3988,61 Long-term liabilities 3988,61 <td>Property, plant and equipment</td> <td></td>	Property, plant and equipment	
Land 688.7(Construction in progress 147.13 Other 445.53 Total property, plant and equipment 41.110.0 Intragible fixed assets 167.2 Investments and other assets 300.55 Investment securities 300.57 Long-term loans receivable 23.00 Deferred tax assets 682.81 Other 251.93 Allowance for doubtful accounts 660.93 Total investments and other assets 682.81 Total investments and other assets 682.81 Total investments and accounts payable 621.91 Current liabilities 60.93 Current portion of long-term borrowings 77.044 Current portion of bonds 220.83 Lease obligations 71.37 Accrued varianty costs 79.83 Other 17.77 Total current liabilities 3.988.61 Long-term liabilities 19.55 Deferred tax liabilities 19.65 Deferred tax liabilities 19.65 Accrued varianty costs 10.21 Accrued varianty costs 10.55 Deferred tax liabilities 11.700.0 Lease obligations 10.55 Deferred tax liabilities	Buildings and structures	668,943
Construction in progress 147, 11 Other 44,1100. Intangible fixed assets 167,2 Investment securities 300,57 Long-term loans receivable 23,0 Deferred tax assets 113,33 Other 251,93 Allowance for doubtful accounts 66,00 Total investments and other assets 682,83 Total fixed assets 4,960,11 Total assets 4,960,11 Total assets 62,94 Short-term borrowings 660,93 Current liabilities 622,94 Current portion of long-term borrowings 673,14 Current portion of long-term borrowings 771,37 Current variabilities 79,88 Other 471,71 Total current liabilities 3,988,67 Long-term borrowings 105,55 Deferred tax liabilities 3,988,67 Long-term borrowings 10,70,00 Lease obligations 11,55,55 Deferred tax liabilities 3,988,67 Long-term liabilities 3,988,67 Long-term liabilities 10,97,000 Lease obligations 11,05,70 Other 118,70 Total current liabilities 118,70 <	Machinery, equipment and vehicles	2,149,693
Construction in progress 147, 11 Other 44,1100. Intangible fixed assets 167,2 Investment securities 300,57 Long-term loans receivable 23,0 Deferred tax assets 113,33 Other 251,93 Allowance for doubtful accounts 66,00 Total investments and other assets 682,83 Total fixed assets 4,960,11 Total assets 4,960,11 Total assets 62,94 Short-term borrowings 660,93 Current liabilities 622,94 Current portion of long-term borrowings 673,14 Current portion of long-term borrowings 771,37 Current variabilities 79,88 Other 471,71 Total current liabilities 3,988,67 Long-term borrowings 105,55 Deferred tax liabilities 3,988,67 Long-term borrowings 10,70,00 Lease obligations 11,55,55 Deferred tax liabilities 3,988,67 Long-term liabilities 3,988,67 Long-term liabilities 10,97,000 Lease obligations 11,05,70 Other 118,70 Total current liabilities 118,70 <		688,704
Other 455,53 Total property, plant and equipment 4,110,0 Intragible fixed assets 167,2 Investment securities 300,57 Long-term loans receivable 23,0 Deferred tax assets 113,33 Other 251,91 Allowance for doubtful accounts 6600 Total investments and other assets 682,81 Total investments and other assets 662,93 Total investments and other assets 660,93 Current liabilities 10,239,5- Liabilities 10,239,5- Current portion of long-term borrowings 660,93 Current portion of long-term borrowings 770,44 Current portion of long-term borrowings 771,37 Accrued expenses 452,00 Deferred tax liabilities 1170,20 Accrued warranty costs 79,88 Other 297,83 Deferred tax liabilities 3986,60 Long-term liabilities 3986,60 Deferred tax liabilities 1170,00 Lease obligations 105,53 Deferred tax liabilities 3986,60 Long-term liabilities 3986,60 Long-term liabilities 398,60 Common stock 605,8 Capita		147,126
Total property, plant and equipment 4,110,0 Intragible fixed assets 167,2 Investments and other assets 300,5' Long-term loans receivable 23,0 Deferred tax assets 113,3' Other 251,9' Allowance for doubtful accounts 66,00 Total investments and other assets 682,8' Total investments and other assets 10,239,5' Liabilities 10,239,5' Liabilities 10,239,5' Current liabilities 660,91 Commercial papers 663,91 Current portion of long-term borrowings 770,48 Commercial papers 639,11 Current portion of long-term borrowings 71,3' Accrued expenses 452,00 Deferred tax liabilities 118 Deder tax liabilities 3988,6' Long-term liabilities 3988,6' Long-term liabilities 3988,6' Long-term liabilities 3988,6' Deferred tax liabilities 3988,6' Long-term liabilities 3988,6' Drog-term borrowings 105,5' Deferred tax liabilities 3988,6' Deferred tax liabilities 3988,6' Donds 2,20,2' Common stock <td></td> <td></td>		
Intangible fixed assets 167,2 Investment securities 300,5' Long-term loans receivable 23,0 Deferred tax assets 113,3' Other 251,9' Allowance for doubful accounts 66,00 Total investments and other assets 682,8' Total fixed assets 4,960,1' Total assets 10,233,5' Libilities 622,9' Current liabilities 621,9' Current portion of long-term borrowings 660,9' Current portion of long-term borrowings 673,11' Current portion of bonds 220,8' Lease obligations 71,3' Accrued expenses 445,0' Deferred tax liabilities 118,3' Other 417,1' Total current liabilities 79,8' Ordia 595,3' Long-term borrowings 105,5' Deferred tax liabilities 3988,6' Long-term borrowings 10,5' Lease obligations 11,5' Total current liabilities 3988,6' Long-term borrowings 10,0' Lease obligations 10,0' Deferred tax liabilities 19,9' Other 137,6' Total current liabilities <td></td> <td></td>		
Investment securities 300,5' Investment securities 300,5' Long-term loans receivable 23,0,0' Deferred tax assets 113,3' Other 251,9' Allowance for doubtful accounts 682,8' Total investments and other assets 682,8' Total investments and other assets 682,8' Total assets 10,239,5' Liabilities 10,239,5' Current liabilities 60,9' Current portion of long-term borrowings 770,4' Current portion of long-term borrowings 770,4' Current liabilities 113' Current liabilities 113' Accrued expenses 452,0' Deferred tax liabilities 11' Accrued varianty costs 79,8' Other 17',7' Total current liabilities 3988,6' Long-term liabilities 3988,6' Long-term liabilities 10,5',5' Deferred tax liabilities 10,2',1' Accrued varinaly		
Investment securities 300,5' Long-term loans receivable 23,0 Deferred tax assets 113,3' Other 251,9' Allowance for doubtful accounts 682,8' Total investments and other assets 682,8' Total investments and other assets 682,8' Total investments and other assets 10,239,5' Liabilities 10,239,5' Current liabilities 10,239,5' Current portion of long-term borrowings 660,93 Commercial papers 633,11' Current portion of long-term borrowings 770,44 Commercial papers 633,11' Current portion of bonds 220,88 Lease obligations 71,3' Accrued expenses 4452,00' Deferred tax isabilities 118 Bonds 595,30' Long-term liabilities 3988,6' Dong-term borrowings 105,5' Deferred tax isabilities 119' Other 127,5' Total long-term benefits 102,1' Accrued varranty costs 102,1' Accrued retirement benefits 1187,6' Captal surplus 605,8' Captal surplus 605,8' Captal surplus 604,4' <td></td> <td>107,210</td>		107,210
Long-term loans receivable 230. Deferred tax assets 1113.33. Other 251.91. Allowance for doubtful accounts 6600. Total inxed assets 682.81. Total inxed assets 102.33.5. Liabilities 102.33.5. Current liabilities 660.91. Current portion of long-term borrowings 660.91. Current portion of long-term borrowings 670.91. Current portion of long-term borrowings 770.43. Current portion of long-term borrowings 779.83. Other 71.71. Total current liabilities 3988.62. Long-term liabilities 3988.62. Long-term liabilities 3988.62. Long-term liabilities 105.55. Deferred tax liabilities 3983.53. Long-term liabilities 105.55. Deferred tax liabilities 105.55. Deferred tax liabilities 105.55. Deferred tax liabilities 105.55. Comp-term borrowings 105.55. Comp-term borrowings 105.55. Corued		000 577
Deferred tax assets 113.3 Other 251.93 Allowance for doubtful accounts 682.81 Total investments and other assets 682.81 Total fixed assets 4960.11 Total assets 10.239.5- Liabilities 660.93 Current liabilities 660.93 Current portion of long-term borrowings 670.43 Current portion of long-term borrowings 770.44 Current valiabilities 113.33 Current portion of long-term borrowings 770.44 Current valiabilities 113.33 Accrued expenses 452.01 Deferred tax liabilities 113.33 Accrued varianty costs 79.83 Other 171.73 Total current liabilities 3988.61 Long-term liabilities 3988.61 Long-term liabilities 102.14 Accrued varianty costs 102.11 Accrued directors' retirement benefits 105.55 Deferred tax liabilities 137.62 Total long-term liabilities 33.242.71 Value directors' retirement benefits 11.700.00 Lease obligations 105.55 Other 13.74.71 Total labilities 3.324.71 Value diorectors		
Other 251.91 Allowance for doubtful accounts (6,00 Total investments and other assets 682,82 Total fixed assets 10,239,5 Liabilities 10,239,5 Current liabilities 660,93 Corrent portion of long-term borrowings 670,71,43 Corrent portion of long-term borrowings 770,44 Corrent portion of long-term borrowings 771,37 Corrent portion of bonds 220,88 Lease obligations 71,37 Accrued expenses 445,00 Other 170,41 Corrent liabilities 198 Other 171,71 Total current liabilities 3988,61 Long-term borrowings 170,00,0 Lease obligations 105,55,30 Deferred tax liabilities 3988,61 Long-term borrowings 105,55,30 Lease obligations 105,55,30 Deferred tax liabilities 3,924,71 Accrued varianty costs 102,11 Accrued retirement benefits 1,92 Other 187,66 Total long-term liabilities 3,324,71 Total long-term liabilities 3,324,71 Total liabilities 7,313,41 Net asets 605,8		
Allowance for doubtful accounts (6,00 Total investments and other assets 682,81 Total investments and other assets 682,81 Total assets 10,239,52 Liabilities 10,239,52 Current liabilities 660,91 Short-term borrowings 660,91 Current portion of long-term borrowings 670,91 Current portion of long-term borrowings 770,43 Current portion of long-term borrowings 673,91 Current portion of long-term borrowings 770,43 Current valiabilities 71,37 Accrued expenses 452,00 Deferred tax liabilities 1147,77 Total current liabilities 79,88 Other 471,77 Total current liabilities 3,988,61 Long-term liabilities 1,97 Other 1,77,00,00 Lase obligations 1,05,53 Deferred tax liabilities 1,97 Other 1,97 Total lon		113,320
Total investments and other assets 662.8 Total fixed assets 4,960,11 Total assets 10,239,5 Liabilities 10,239,5 Current liabilities 660,91 Short-term borrowings 670,49 Current portion of long-term borrowings 770,44 Current portion of bonds 220,81 Lease obligations 71,37 Accrued expenses 4452,00 Deferred tax liabilities 11 Accrued warranty costs 79,88 Other 71,83 Bonds 595,33 Long-term liabilities 3,988,61 Long-term liabilities 3,924,71 Total current liabilities 1,92,11 Accrued varianty costs 100,11 Accrued varianty costs 102,11	Other	251,951
Total fixed assets 4,960.1 Total assets 10,239,5 Liabilities 10,239,5 Current liabilities 661,93 Short-term borrowings 660,93 Current portion of long-term borrowings 677,04 Commercial papers 633,11 Current portion of bonds 220,83 Lease obligations 71,37 Accrued expenses 445,00 Other 79,83 Other 117,70,00 Lease obligations 1,700,00 Lease obligations 1,000,100,100,100,100,100,100,100,100,1	Allowance for doubtful accounts	(6,000
Total assets 10,239,5 Liabilities 1 Current liabilities 621,91 Short-term borrowings 660,92 Current portion of long-term borrowings 670,91 Current portion of long-term borrowings 670,91 Current portion of londs 220,88 Lease obligations 71,37 Accrued expenses 452,00 Deferred tax liabilities 1 Accrued warranty costs 79,88 Other 471,77 Total current liabilities 3,988,61 Long-term liabilities 3,983,61 Compon stock 605,8 Capital surplus 804,41 Retained earnings 2,415,77 Total liabilities 3,5554,41	Total investments and other assets	682,893
Total assets 10,239,5 Liabilities 1 Current liabilities 621,91 Short-term borrowings 660,92 Current portion of long-term borrowings 670,91 Current portion of long-term borrowings 670,91 Current portion of londs 220,88 Lease obligations 71,37 Accrued expenses 452,00 Deferred tax liabilities 1 Accrued warranty costs 79,88 Other 471,77 Total current liabilities 3,988,61 Long-term liabilities 3,983,61 Compon stock 605,8 Capital surplus 804,41 Retained earnings 2,415,77 Total liabilities 3,5554,41	Total fixed assets	4,960,158
Current liabilities 621,91 Trade notes and accounts payable 660,92 Short-term borrowings 660,93 Current portion of long-term borrowings 670,48 Current portion of long-term borrowings 670,48 Current portion of long-term borrowings 639,11 Current portion of bonds 220,88 Lasse obligations 71,3' Accrued expenses 452,00 Deferred tax liabilities 79,88 Other 971,71 Total current liabilities 3988,60 Long-term liabilities 3988,60 Bonds 595,33 Long-term borrowings 105,55 Deferred tax liabilities 105,55 Deferred tax liabilities 105,55 Deferred tax liabilities 105,55 Comp-term borrowings 105,55 Deferred tax liabilities 3984,66 Comp-term liabilities 105,55 Deferred tax liabilities 105,55 Corteal retirement benefits 116,76 Total long-term liabilities 3,324,77	Total assets	10,239,540
Trade notes and accounts payable 621,9 Short-term borrowings 660,9 Current portion of long-term borrowings 770,44 Current portion of bonds 220,88 Lease obligations 71,37 Accrued expenses 452,00 Deferred tax liabilities 15 Accrued warranty costs 79,88 Other 471,77 Total current liabilities 3,988,60 Long-term liabilities 3,988,60 Long-term liabilities 3,988,60 Long-term liabilities 3,988,60 Long-term borrowings 1,700,00 Long-term borrowings 1,700,00 Long-term liabilities 3,988,60 Corred varranty costs 102,11 Accrued varranty costs 102,11 Accrued varranty costs 102,11 Accrued directors' retirement benefits 1,87,00 Other 187,66 Total long-term liabilities 3,324,77 Total long-term liabilities 3,242,77 Total long-term liabilities 3,324,77 Total long-term liabilities 1,37,00 Common stock (269,54 Common stock (269,54 Common stock (269,54 Valation, translation adjustruments and	Liabilities	
Short-term borrowings 660.91 Current portion of long-term borrowings 777.43 Commercial papers 639.11 Current portion of bonds 220.83 Lease obligations 71.33 Accrued expenses 452.00 Deferred tax liabilities 11 Accrued varranty costs 79.83 Other 471.71 Total current liabilities 3.988.61 Long-term liabilities 3.988.61 Long-term liabilities 3.988.61 Long-term liabilities 447.1.71 Pader day liabilities 3.988.61 Long-term liabilities 3.988.61 Long-term liabilities 3.988.61 Long-term liabilities 3.924.71 Accrued varranty costs 1.92.14 Accrued directors' retirement benefits 1.93 Other 187.66 Total long-term liabilities 3.324.71 Total long-term liabilities 4.41.71.72		
Short-term borrowings 660.91 Current portion of long-term borrowings 777.43 Commercial papers 639.11 Current portion of bonds 220.83 Lease obligations 71.33 Accrued expenses 452.00 Deferred tax liabilities 11 Accrued varranty costs 79.83 Other 471.71 Total current liabilities 3988.61 Long-term liabilities 3988.61 Long-term liabilities 3988.61 Long-term liabilities 447.1.71 Pacrued varranty costs 105.55.31 Deferred tax liabilities 447.1.72 Pacrued varranty costs 105.55.31 Deferred tax liabilities 135.50 Deferred tax liabilities 135.50 Accrued retirement benefits 1187.66 Accrued retirement benefits 1.97 Other 187.66 Total long-term liabilities 3.324.71	Trade notes and accounts payable	621,904
Commercial papers 633 ft Current portion of bonds 220,83 Lease obligations 71,37 Accrued expenses 452,00 Deferred tax liabilities 18 Accrued waranty costs 79,88 Other 471,77 Total current liabilities 3,988,61 Long-term liabilities 3,928,61 Long-term liabilities 3,928,61 Long-term liabilities 3,928,61 Deferred tax liabilities 105,53 Deferred tax liabilities 105,53 Deferred tax liabilities 1,920 Other 1187,66 Total long-term liabilities 3,324,77 Total liabilities 7,313,41 Net assets 7,313,41 Net assets 605,83 Common stock 605,83 Capital surplus 804,47 Retained earnings 2,2415,77 Total labilition adjustments and others (2,62) Unrealized loss from he	Short-term borrowings	660,956
Commercial papers 639,11 Current portion of bonds 220,83 Lease obligations 71,37 Accrued expenses 452,00 Deferred tax liabilities 19 Accrued waranty costs 79,88 Other 471,77 Total current liabilities 3,988,60 Long-term liabilities 3,988,60 Deferred tax liabilities 105,53 Deferred tax liabilities 102,11 Accrued varanty costs 102,11 Net assets 7,313,41 Net assets 7,313,41 Net assets 605,83 Common stock <td< td=""><td>Current portion of long-term borrowings</td><td>770,494</td></td<>	Current portion of long-term borrowings	770,494
Current portion of bonds 220.81 Lease obligations 71,3' Accrued expenses 452,00 Deferred tax liabilities 11 Accrued warranty costs 79,81 Other 471,7' Total current liabilities 3,988,61 Lease obligations 105,55 Deferred tax liabilities 3,988,61 Long-term liabilities 3,988,61 Long-term liabilities 3,988,61 Long-term liabilities 3,988,61 Long-term borrowings 1,05,55 Deferred tax liabilities 447,1,1 Accrued varranty costs 105,55,53 Deferred tax liabilities 148,60 Accrued ritement benefits 1187,60 Accrued ritement benefits 138,00 Accrued ritement benefits 138,00 Accrued arge arge arge level 2,324,77 Total long-term liabilities 3,324,77 Total subgituties 7,313,41 Net assets 5 Shareholders' equity 2,415,77 Trasury stock 605,83 Coptal surplus 804,47 Retained earnings 2,2415,77 Trasury stock 13,344 Valuation, translation adjustments and others (2,62)		639,155
Lease obligations 71,3' Accrued expenses 452,00 Deferred tax liabilities 11 Accrued varranty costs 79,88 Other 471,7' Total current liabilities 3,988,60 Long-term liabilities 3,988,60 Bonds 595,33 Long-term borrowings 1,700,00 Lease obligations 105,55 Deferred tax liabilities 4471,7' Accrued varranty costs 102,11 Accrued varranty costs 102,11 Accrued directors' retirement benefits 1,8' Other 137,6' Total long-term liabilities 3,342,7' Total long-term liabilities 3,342,7' Total shareholders' equity 3,342,7' Net assets 105,53 Shareholders' equity 3,556,4' Valuation, translation adjustments and others (2,62 Unrealized holding loss on securities (2,62 Unrealized holding loss on securities (3,34 Unrealized holding loss on securities (3,41,57) Unrealized holding loss on securities (2,62 Unrealized holding loss on securities (3,66,41) Staf4, Adjustment for revaluation of the accounting (1,334 Subsidiaries based on g		
Accrued expenses 452,01 Deferred tax liabilities 11 Accrued warranty costs 79,88 Other 471,77 Total current liabilities 3,988,61 Long-term liabilities 3,988,61 Long-term liabilities 595,33 Deferred tax liabilities 447,17 Bonds 595,33 Long-term borrowings 1,7000,00 Lease obligations 105,53 Deferred tax liabilities 447,11 Accrued warranty costs 102,11 Accrued varranty costs 102,11 Accrued varranty costs 102,11 Accrued varranty costs 1,97 Other 187,66 Total long-term liabilities 3,324,77 Total long-term liabilities 3,324,77 Total sort 7,313,41 Net assets 7,313,41 Shareholders' equity 605,83 Common stock 605,83 Capital surplus 804,47 Retained earnings 2,415,77 Treasury stock (269,54 Unrealized loss from hedging instruments (9,49 Adjustment for revaluation adjustments and others (9,49 Unrealized loss from hedging instruments (9,49 Ad		
Deferred tax liabilities 11 Accrued warranty costs 79,88 Other 471,71 Total current liabilities 3,988,61 Long-term liabilities 3,988,61 Bonds 595,33 Long-term borrowings 1,700,0 Lease obligations 105,85 Deferred tax liabilities 447,11 Accrued varranty costs 102,11 Accrued retirement benefits 187,61 Total long-term liabilities 3,324,77 Total long-term liabilities 3,324,77 Total long-term liabilities 7,313,41 Retained earnings 2,415,77 Total surphus 804,44 Retained earnings 2,415,77 Transaury stock 605,81 Unrealized holding loss on securities (2,62) Unrealized loss from hedging instruments (2,62) Unrealized loss from hedging instruments (9,44) Adjustment for revaluation of the accounting (3,344) Unrealized loss from hedging instruments (9,64,12) Total subation adjustments and others (3,66,41) Share subscription rights (2,62) Unrulated nos stromation adjustments and others (9,64,12) Unrulated loss from hedging instruments (9,06,12)		
Accrued varranty costs 79,81 Other 471,72 Total current liabilities 3,988,61 Long-term liabilities 595,33 Bonds 595,33 Long-term borrowings 1,700,00 Lease obligations 105,55 Deferred tax liabilities 447,17 Accrued varranty costs 102,11 Accrued directors' retirement benefits 187,61 Other 187,61 Total long-term liabilities 3,324,77 Total long-term liabilities 3,324,77 Total liabilities 7,313,41 Net assets 5 Shareholders' equity 605,81 Capital surplus 804,47 Retained earnings 2,2415,77 Treasury stock (269,54 Unrealized holding loss on securities (2,62 Unrealized loss from heaping instruments (9,43 Adjustment for revaluation of the accounts of the consolidated (1,334 subsidiaries based on general price level accounting 1,33 Total shaution, translation adjustments and others (9,46,12 Unrealized holding instruments (9,06,12 Total valuation, translation adjustments and others (3,06,12 Unduide retirement benefit bigation of foreign subsidiaries <td< td=""><td></td><td></td></td<>		
Other 471,77 Total current liabilities 3,988,61 Long-term liabilities 595,31 Bonds 595,33 Leng-term liabilities 695,33 Deferred tax liabilities 447,1,7 Accrued varranty costs 105,55 Accrued varranty costs 105,65 Accrued varranty costs 102,1+ Accrued varranty costs 108,05 Other 187,66 Total long-term liabilities 3,324,71 Total long-term liabilities 7,313,41 Net assets 605,8 Shareholders' equity 605,8 Common stock 605,8 Capital surplus 804,4' Retained earnings 2,415,77 Treasury stock (2,69,54 Total shareholders' equity 3,556,4' Valuation, translation adjustments and others (2,62) Unrealized losis from hedging instruments (2,62) Unrealized losis from hedging instruments (3,06,12) Adjustment for revaluation of the accounting (1,324) Unfunded retirement benefit obligation of foreign subsidiaries 1,33 Tratal valuation, translation adjustments and others (94,61,12) Total valuation, translation adjustrements and others (906,12) <		
Total current liabilities 3,988,61 Long-term liabilities 595,33 Bonds 595,33 Long-term borrowings 1,700,0 Lease obligations 105,55 Deferred tax liabilities 447,1 Accrued varranty costs 102,1 Accrued retirement benefits 185,0 Accrued retirement benefits 187,61 Total long-term liabilities 3,324,77 Total long-term liabilities 3,324,77 Total long-term liabilities 3,324,77 Total supulus 804,44 Retained earnings 2,415,73 Common stock 605,8 Capital surplus 804,44 Retained earnings 2,415,73 Total shareholders' equity 3,555,47 Valuation, translation adjustments and others (2,62) Unrealized holding loss on securities (2,62) Unrealized loss from hedging instruments (9,64) Adjustment for revaluation of the accounts of the consolidated (13,94) subsidiaries based on general price level accounting 1,33 Total valuation, translation adjustments and others (9,61,12) Total valuation, translation adjustments and others (9,61,12) Total valuation, translation adjustments and others (9,60,61,2)		
Long-term liabilities 595,33 Bonds 595,33 Long-term borrowings 1,700,00 Lease obligations 105,55 Deferred tax liabilities 447,11 Accrued warantly costs 102,11 Accrued directors' retirement benefits 185,0 Accrued directors' retirement benefits 187,66 Other 187,67 Total long-term liabilities 3,324,71 Total solutilities 7,313,41 Net assets 7,313,41 Shareholders' equity 605,8 Common stock 605,8 Capital surplus 804,4' Retained earnings 2,415,77 Treasury stock (2,625,415,77) Valuation, translation adjustments and others (2,626,115,72) Unrealized loss from hedging instruments (9,494,115,72) Unrealized loss from hedging instruments (9,494,113,24) Adjustment for revaluation of the accounts of the consolidated (13,344) subsidiaries based on general price level accounting (13,244) Unfunded retirement benefit obligation of foreign subsidiaries		
Bonds 595,30 Lease obligations 1,700,0 Lease obligations 105,55 Deferred tax liabilities 447,1 Accrued varanty costs 102,1 Accrued retirement benefits 182,00 Accrued directors' retirement benefits 1,97 Other 187,66 Total long-term liabilities 3,324,77 Total long-term liabilities 3,324,77 Total long-term liabilities 7,313,41 Net assets 605,8 Shareholders' equity 2415,77 Treasury stock 605,8 Unrealized holding loss on securities (2,69,54 Unrealized loss from hedging instruments (2,69,54 Unrealized loss from hedging instruments (2,62,52 Unrealized loss from hedging instruments (2,62,52 Unrealized loss from hedging instruments (2,62,52 Unrealized loss from hedging instruments (3,94,43,556,44 Adjustment for revaluation of the accounting 1,33 Unrealized loss from hedging instruments (2,62,62 Unrealized loss from hedging instruments (9,06,12 Total valuation, translation adjustments and others (9,06,12 Total valuation, translation adjustments and others (90,61,12 Total valuation, translation adjus		3,988,694
Long-term borrowings 1,700,0 Lease obligations 105,53 Deferred tx liabilities 447,1 Accrued varranty costs 102,1 Accrued retirement benefits 185,00 Accrued directors' retirement benefits 1,9' Other 187,6i Total long-term liabilities 3,324,7' Net assets 100 Shareholders' equity 600,42 Common stock 600,58 Capital surplus 804,4' Retained earnings 2,415,73 Total shareholders' equity 3,556,4' Valuation, translation adjustments and others (2,62) Unrealized holding loss on securities (2,62) Unrealized loss from hequing in struments (9,44) subsidiaries based on general price level accountig 1,33 Total shareholders' equity 3,556,4' Unrealized holding loss on securities (2,62) Unrealized holding in struments (9,43) State subsidiaries based on general price level accountig 1,33 Total valuation, translation adjustments and others (9,60,12) Total valuation, translation adjustments and others (90,61,12) Total valuation, translation adjustments and others (9,00,61,12) Total valuation, translation adjustm		
Lease obligations 105,53 Deferred tax liabilities 447,11 Accrued varranty costs 102,11 Accrued varranty costs 102,11 Accrued varranty costs 120,21 Accrued directors' retirement benefits 1,87 Other 187,67 Total long-term liabilities 3,324,77 Total liabilities 7,313,41 Net assets 7,313,41 Shareholders' equity 605,8 Common stock 605,8 Capital surplus 804,47 Retained earnings 2,415,77 Treasury stock (2695,45 Valuation, translation adjustments and others (2,62 Unrealized loss from hedging instruments (9,49 Adjustment for revaluation of the accounts of the consolidated (13,24 subsidiaries based on general price level accounting 1.33 Unfunded retirement benefit obligation of foreign subsidiaries 1.33 Total valuation, translation adjustments and others (900,81 Share subscription rights 2,00 Minority interests 298,33 Total ret assets 292,82,00		
Deferred tax liabilities 447,1 Accrued varranty costs 102,1 Accrued retirement benefits 185,0 Accrued directors' retirement benefits 1,9' Other 187,6' Total liabilities 3,324,7' Total liabilities 7,313,4' Net assets 605,8' Shareholders' equity 605,8' Common stock 605,8' Capital surplus 804,4' Retained earnings 2,415,7' Treasury stock (269,54') Total loading instruments (2,62) Unrealized holding loss on securities (2,62) Unrealized loss from hedging instruments (9,44) Adjustment for revaluation of the accounts of the consolidated (13,34') Subsidiaries based on general price level accounting (90,6,12) Unfunded retirement benefit obligation of foreign subsidiaries 1,33 Translation adjustments (906,12) Total valuation, translation adjustments and others (906,12) Share subscription rights 2,00 Minority interests 2,92,82,0' <		
Accrued warranty costs 102,1- Accrued retirement benefits 185,0 Accrued retirement benefits 1,9' Other 187,6' Total long-term liabilities 3,324,7' Total labilities 7,313,4' Net assets 7,313,4' Common stock 605,8 Capital surplus 804,4' Retained earnings 2,415,7' Treasury stock (269,55,4') Unrealized holding loss on securities (2,62 Unrealized loss from hedging instruments (9,49 Adjustment for revaluation of the accounts of the consolidated 1,3' Translation adjustments and others (906,12 Unrealized holding loss on securities (906,12 Translation adjustments (906,12 Total valuation, translation adjustments and others (3930,8') Share subscription rights 2,00 Minority interests 2,98,33 Total ret assets 2,98,33	Lease obligations	105,539
Accrued retirement benefits 185,0 Accrued directors' retirement benefits 1,9' Other 187,6' Total long-term liabilities 3,324,7' Total liabilities 7,313,4' Net assets 7,313,4' Shareholders' equity 605,8' Common stock 605,8' Capital surplus 804,4' Retained earnings 2,415,7' Total shareholders' equity 3,556,4' Valuation, translation adjustments and others (269,54) Unrealized loss from hedging instruments (9,49) Adjustment for revaluation of the accounts of the consolidated 1,32 Unfunded retirement benefit obligation of foreign subsidiaries 1,33 Total valuation, translation adjustments and others (906,12) Total valuation, translation adjustments and others (200,12) Total valuation, translation adjustments and others (200,12) Total valuation, translation adjustments and others (200,12) Share subscription rights 2,00 Minority interests 2,98,33 Total ret assets 2,926,20	Deferred tax liabilities	447,140
Accrued retirement benefits 185,0 Accrued directors' retirement benefits 1,9' Other 187,6/ Total long-term liabilities 3,324,7' Total liabilities 7,313,4' Net assets 7,313,4' Shareholders' equity 605,8' Common stock 605,8' Capital surplus 804,4' Retained earnings 2,415,7' Total shareholders' equity 3,556,4' Valuation, translation adjustments and others (269,54) Unrealized loss from hedging instruments (9,49) Adjustment for revaluation of the accounts of the consolidated 1,32 Unfunded retirement benefit obligation of foreign subsidiaries 1,33 Total valution, translation adjustments and others (906,12) Total valution, translation adjustments and others (200,12) Total valuation, translation adjustments and others (200,12) Total valuation, translation adjustments and others (200,12) Share subscription rights 2,00 Minority interests 2,98,33 Total ret assets 2,92,82,03	Accrued warranty costs	102,145
Accrued directors' retirement benefits 1.9' Other 187,6' Total long-term liabilities 3.324,7' Total liabilities 7.313,4' Net assets 605,8' Shareholders' equity 605,8' Common stock 605,8' Capital surplus 804,4' Retained earnings 2,415,7' Total holding loss on securities (2,62) Unrealized holding loss on securities (9,44) Unrealized loss from hedging instruments (9,44) Adjustment for revaluation of the accounts of the consolidated (13,94) Starstendor subcrities (9,61) Unfunded retirement benefit obligation of foreign subsidiaries 1,33 Total valuation, translation adjustments and others (906,12) Minority interests 2,903,32 Total and the assets 298,33		185,012
Other 187,6 Total long-term liabilities 3,324,7 Total long-term liabilities 7,313,4 Net assets 5 Shareholders' equity 605,8 Common stock 605,8 Capital surplus 804,4' Retained earnings 2,415,73 Treasury stock (269,54) Valuation, translation adjustments and others (2,62 Unrealized holding loss on securities (2,62 Unrealized holding loss on securities (9,48) Adjustment for revaluation of the accounts of the consolidated (13,94) subsidiaries based on general price level accounting 1.33 Unrealized holding loss on securities (906,12) Total valuation, translation adjustments and others (906,12) Total valuation, translation adjustments and others 2.00 Share subscription rights 2.00 Minority interests 2.98,33 Total net assets 2.92,620		1,97
Total long-term liabilities 3,324,71 Total liabilities 7,313,41 Net assets 7,313,41 Shareholders' equity 605,81 Common stock 605,81 Capital surplus 804,4' Retained earnings 2,415,72 Treasury stock (269,54) Total shareholders' equity 3,556,4' Valuation, translation adjustments and others (2,62) Unrealized loss from hedging instruments (9,49) Adjustment for revaluation of the consolidated (13,34) Subsidiaries based on general price level accounting 1,33 Unfunded retirement benefit obligation of foreign subsidiaries 1,33 Total valuation, translation adjustments and others (906,12) Share subscription rights 2,00 Minority interests 2,98,33 Total ret assets 2,926,20		187,665
Total liabilities 7,313,4 Net assets 7,313,4 Shareholders' equity 605,8 Common stock 605,8 Capital surplus 804,4' Retained earnings 2,415,7' Treasury stock (269,54 Total shareholders' equity 3,555,4' Valuation, translation adjustments and others (2,62 Unrealized holding loss on securities (2,42 Unrealized loss from hedging instruments (9,44 Adjustment for revaluation of the accounting (13,34 Unfunded retirement benefit obligation of foreign subsidiaries 1,33 Tratal share auditon, translation adjustments and others (906,12 Total valuation, translation adjustments and others (906,12 Share subscription rights 2,00 Minority interests 298,33 Total valuation, translation adjustments and others 298,33		
Net assets Shareholder's equity Common stock 605,8 Capital surplus 804,4' Retained earnings 2,415,7' Treasury stock (269,54 Valuation, translation adjustments and others 3,556,4' Unrealized loss from hedging instruments (9,48 Adjustment for revaluation of the accounts of the consolidated (13,94 subsidiaries based on general price level accounting 1,33 Unrealized loss, from hedging instruments (906,12 Translation adjustments (906,12 Total valuation, translation adjustments and others (906,12 Minority interests 2,98,33 Total net assets 298,33		
Shareholders' equity 605,8 Common stock 605,8 Capital surplus 804,4' Retained earnings 2,415,7' Treasury stock (269,54 Total shareholders' equity 3,556,4' Valuation, translation adjustments and others (2,62) Unrealized holding loss on securities (2,62) Unrealized loss from hedging instruments (9,49) Adjustment for revaluation of the accounting 1,33 Unfunded retirement benefit obligation of foreign subsidiaries 1,33 Translation adjustments (906,12) Total valuation, translation adjustments and others (930,84) Share subscription rights 2,00 Total valuation, translation adjustments and others 2,98,33 Total valuation, translation adjustments 2,98,33 Total ret assets 2,92,82,00		7,515,46
Common stock 605,8 Capital surplus 804,4' Retained earnings 24,15,7' Treasury stock (269,54 Total shareholders' equity 3,556,4' Valuation, translation adjustments and others (2,62 Unrealized holding loss on securities (2,62 Unrealized holding loss on securities (9,48 Adjustment for revaluation of the accounts of the consolidated subsidiaries based on general price level accounting 1,33 Unrinded retirement benefit obligation of foreign subsidiaries 1,33 Translation adjustments (906,12 Total valuation, translation adjustments and others (3030,48 Share subscription rights 2,00 Total net assets 298,33		
Capital surplus 804,4' Retained earnings 2,415,7' Treasury stock (299,54) Valuation, translation adjustments and others 3,556,4' Unrealized loss from hedging instruments (9,48) Adjustment for revaluation of the accounts of the consolidated (13,94) Unrealized loss from hedging instruments (9,48) Adjustment for revaluation of the accounts of the consolidated (13,94) Stranslation adjustments (906,12) Total valuation, translation adjustments and others (906,12) Share subscription rights 2,00 Minority interests 298,33 Total net assets 2,926,20)		605.91
Retained earnings 2,415,73 Treasury stock (269,54 Total shareholders' equity 3,556,47 Valuation, translation adjustments and others (2,62) Unrealized loss from hedging instruments (9,44) Adjustment for revaluation of the accounts of the consolidated (13,94) Unfunded retirement benefit obligation of foreign subsidiaries 1,33 Translation adjustments (906,12) Total valuation, translation adjustments and others (93034) Share subscription rights 2,00 Total valuation, translation adjustments and others 298,33 Minority interests 298,33		
Treasury stock (269,54 Total shareholders' equity 3,556,47 Valuation, translation adjustments and others (2,62 Unrealized holding loss on securities (2,62 Unrealized holding loss on securities (3,34 Adjustment for revaluation of the accounts of the consolidated subsidiaries based on general price level accounting Unfunded retirement benefit obligation of foreign subsidiaries 1,33 Translation adjustments (906,12 Total valuation, translation adjustments and others (330,44 Share subscription rights 2,00 Total net assets 298,33 Total net assets 2,926,20		
Total shareholders' equity 3,556,41 Valuation, translation adjustments and others (2,62 Unrealized loss from hedging instruments (3,48 Adjustment for revaluation of the accounts of the consolidated (3,34 subsidiaries based on general price level accounting 1,33 Unrealized ulost, translation adjustments (906,12 Total valuation, translation adjustments and others (300,612 Total valuation, rights 2,00 Minority interests 298,33 Total net assets 2,926,00		
Valuation, translation adjustments and others (2,62 Unrealized holding loss on securities (9,43 Unrealized loss from hedging instruments (9,44 Adjustment for revaluation of the accounts of the consolidated (13,94 undiverse based on general price level accounting (1,394 Unfunded retirement benefit obligation of foreign subsidiaries (1,394 Tratal valuation, translation adjustments (906,12 Share subscription rights 2,00 Total valuation, translation adjustments 2,98,3 Minority interests 2,926,00		
Unrealized holding loss on securities (2,62 Unrealized loss from hedging instruments (9,49 Adjustment for revaluation of the accounts of the consolidated subsidiaries based on general price level accounting Unfunded retirement benefit obligation of foreign subsidiaries 1,33 Translation adjustments (906,112 Total valuation, translation adjustments and others (930,84 Share subscription rights 2,00 Minority interests 298,33 Total net assets 2,926,60		3,556,479
Unrealized loss from hedging instruments (9,40 Adjustment for revaluation of the accounts of the consolidated subsidiaries based on general price level accounting Unfunded retirement benefit obligation of foreign subsidiaries Translation adjustments and others Share subscription rights 20,0 Minority interests 298,3 Total net assets 29,262		
Adjustment for revaluation of the accounts of the consolidated subsidiaries based on general price level accounting Unfunder terment benefit obligation of foreign subsidiaries Translation adjustments 1,33 Total valuation, translation adjustments and others (906,12 Share subscription rights 2,00 Minority interests 298,33 Total net assets 2,926,00		(2,622
Adjustment for revaluation of the accounts of the consolidated subsidiaries based on general price level accounting Unfunded retirement benefit obligation of foreign subsidiaries Translation adjustments 1,3; (906,12 Total valuation, translation adjustments and others Share subscription rights 2,0; 2,93,84 Minority interests 2,98,3; 2,92,6;		(9,490
subsidiaries based on general price level accounting 1,3 Unfunded retirement benefit obligation of foreign subsidiaries 1,3 Translation adjustments (906,11) Total valuation, translation adjustments and others 2,00 Minority interests 298,33 Total net assets 2,926,20		(13,945
Unfunded retirement benefit obligation of foreign subsidiaries 1.33 Translation adjustments (906,12 Total valuation, translation adjustments and others 200 Share subscription rights 2,00 Minority interests 298,33 Total valuates 2,926,20		
Translation adjustments (906,12 Total valuation, translation adjustments and others (930,84 Share subscription rights 2,00 Minority interests 298,32 Total net assets 2,926,00		1,33
Total valuation, translation adjustments and others (930,84 Share subscription rights 2,0 Minority interests 298,3 Total net assets 2,962,0		
Share subscription rights 2,0 Minority interests 298,3 Total net assets 2,926,0	manalation aujustinents	
Minority interests 298,3 Total net assets 2,926,0	Total valuation translation adjustments and others	(330,846
Total net assets 2,926,0		0.000
	Share subscription rights	
Total liabilities and net assets 10,239,54	Share subscription rights Minority interests	2,089 298,331
	Share subscription rights Minority interests Total net assets	298,331 2,926,053

3. Consolidated Statement of Income

(For the year ended March 31, 2009)

(in millions of yen, () indicates loss or minus)

A

Accounts	Amount
Net sales	8,436,974
Cost of sales	7,118,862
Gross profit	1,318,112
Selling, general and administrative expenses	1,456,033
Operating loss	(137,921)
Non-operating income	
Interest income	18,663
Dividends income	4,048
Exchange gain	5,012
Miscellaneous income	10,398
Total non-operating income	38,121
Non-operating expenses	
Interest expense	33,798
Equity in losses of affiliates	1,369
Amortization of net retirement benefit obligation at transition	11,023
Miscellaneous expenses	26,750
Total non-operating expenses	72,940
Ordinary loss	(172,740)
Special gains	
Gain on sales of fixed assets	57,577
Gain on sales of investment securities	440
Other	4,139
Total special gains	62,156
Special losses	
Loss on sales of fixed assets	6,253
Loss on disposal of fixed assets	17,456
Impairment loss	19,649
Write-down of investments and receivables	3,449
Loss on business restructuring of consolidated subsidiaries	4,150
Loss from change in measurement date for calculating	1,949
retirement benefit obligation of subsidiaries in North America	
Special addition to retirement benefits	42,389
Other	12,892
Total special losses	108,187
Loss before income taxes and minority interests	(218,771)
Income taxes-current	(18,348)
Income taxes-deferred	55,286
Total income taxes	36,938
Loss attributable to minority interests	(22,000)
Net loss	(233,709)

4. Consolidated Statement of Changes in Net Assets

(For the year ended March 31, 2009)

(in millions of yen, () indicates loss or minus)

Accounts	Amount
Shareholders' equity	
Common stock	
Balance at the end of previous year	605,814
Balance at the end of current year	605,814
Capital surplus	
Balance at the end of previous year	804,470
Balance at the end of current year	804,470
	004,470
Retained earnings	0.000.000
Balance at the end of previous year	2,726,859
Changes at the beginning of current year due to application of PITF No.18	47,114
Changes during the year	
Cash dividends year	(126,303)
Net loss	(233,709)
Increase due to merger	147
Changes in the scope of consolidation	(1,911)
	3,538
Changes in the scope of equity method	
Total changes during the year	(358,238)
Balance at the end of current year	2,415,735
Treasury stock	
Balance at the end of previous year	(269,003)
Changes during the year	
Purchases of treasury stock	(537)
Total changes during the year	(537)
Balance at the end of current year	(269,540)
Total shareholders' equity	
Balance at the end of previous year	3,868,140
Changes at the beginning of current year due to application of PITF No.18	47,114
Changes during the year	
Cash dividends paid	(126,303)
Net loss	(233,709)
Purchases of treasury stock	(537)
Increase due to merger	147
Changes in the scope of consolidation	(1,911)
Changes in the scope of equity method	3,538
Total changes during the year	(358,775)
Balance at the end of current year	3,556,479
/aluation, translation adjustments and others Unrealized holding gain and loss on securities	
Balance at the end of previous year	5,750
	5,750
Changes during the year	(0.070)
Net changes in items other than those in shareholders' equity	(8,372)
Total changes during the year	(8,372)
Balance at the end of current year	(2,622
Unrealized gain and loss from hedging instruments	
Balance at the end of previous year	(8,471)
Changes during the year	(01
Net changes in items other than those in shareholders' equity	(1,019)
Total changes during the year	(1,019)
Balance at the end of current year	(9,490)
Adjustment for revaluation of the accounts of the consolidated	
subsidiaries based on general price level accounting	
Balance at the end of previous year	79,417
Changes at the beginning of current year due to application of PITF No.18	(93,362)
Balance at the end of current year	(13,945
	(10,010)
Land revaluation of foreign subsidiaries	6.238
Balance at the end of previous year	
Changes at the beginning of current year due to application of PITF No.18	(6,238)
Balance at the end of current year	
Unfunded retirement benefit obligation of foreign subsidiaries	
Balance at the end of previous year	(4,290)
Changes at the beginning of current year due to application of PITF No.18	5,636
Changes during the year	3,030
	100
Net changes in items other than those in shareholders' equity	(9)
Total changes during the year	(9)
Balance at the end of current year	1,337
Translation adjustments	
Balance at the end of previous year	(441,820)
Changes at the beginning of current year due to application of PITF No.18	6,072
	0,072
Changes during the year	(
Net changes in items other than those in shareholders' equity	(470,378)
Total changes during the year	(470,378)
Balance at the end of current year	(906,126)
Total valuation, translation adjustments and others	(0001120)
Balance at the end of previous year	(363,176)
Changes at the beginning of current year due to application of PITF No.18	(87,892)
Changes during the year	
	(479,778)
Net changes in items other than those in shareholders' equity	
Net changes in items other than those in shareholders' equity Total changes during the year	(479,778)

(in millions of yen, () indicates loss or minus)

Accounts	Amount
Shares subscription rights	
Balance at the end of previous year	1,714
Changes during the year	
Net changes in items other than those in shareholders' equity	375
Total changes during the year	375
Balance at the end of current year	2,089
Minority interests	
Balance at the end of previous year	342,765
Changes at the beginning of current year due to application of PITF No.18	(898)
Changes during the year	
Net changes in items other than those in shareholders' equity	(43,536)
Total changes during the year	(43,536)
Balance at the end of current year	298,331
Total net assets	
Balance at the end of previous year	3,849,443
Changes at the beginning of current year due to application of PITF No.18	(41,676)
Changes during the year	
Cash dividends paid	(126,303)
Net loss	(233,709)
Purchases of treasury stock	(537)
Increase due to merger	147
Changes in the scope of consolidation	(1,911)
Changes in the scope of equity method	3,538
Net changes in items other than those in shareholders' equity	(522,939)
Total changes during the year	(881,714)
Balance at the end of current year	2,926,053

5. Notes to Consolidated Financial Statements

Basis of Consolidated Financial Statements 1. Number of Consolidated Subsidiaries and Companies Accounted for by the Equity Method (1) Consolidated subsidiaries; 202 companies (Domestic 82, Overseas 120) Domestic Car Dealers, Parts Distributors Aichi Nissan Motor Co., Ltd., Nissan Fleet Co., Ltd. Nissan Prince Tokyo Sales Co., Ltd. Nissan Chuo Parts Sales Co., Ltd. and 57 other companies Domestic Vehicles and Parts Manufacturers Nissan Shatai Co., Ltd., Aichi Machine Industry Co., Ltd., JATCO Ltd., Calsonic Kansei Corp. and 5 other companies Domestic Logistics & Services Companies Nissan Trading Co., Ltd., Nissan Financial Service Co., Ltd., Autech Japan, Inc. and 9 other companies Overseas subsidiaries Nissan North America, Inc., Nissan International SA Nissan Motor Manufacturing (UK) Ltd. Nissan Mexicana, S.A. de C.V. and 116 other companies Unconsolidated Subsidiaries; 158 companies (Domestic 100, Overseas 58) Domestic Nissan Marine Co., Ltd., Nissan Shatai Manufacturing Co., Ltd. and 98 other companies Overseas Calsonic Kansei Spain, S.A. and 57 other companies These unconsolidated subsidiaries are immaterial in terms of their total assets. sales. net income or loss, retained earnings and others, and do not have a significant effect on the consolidated financial statements. As a result, they have been excluded from consolidation. (2) Companies Accounted for by the Equity Method; 54 companies Unconsolidated subsidiaries; 38 companies (Domestic 22, Overseas 16) Nissan Marine Co., Ltd., Calsonic Kansei Spain, S.A. and 36 other companies Affiliates: 16 companies (Domestic 15, Overseas 1) Kinugawa Rubber Industrial Co., Tonichi Carlife Group Corporation and 14 other companies Companies not Accounted for by the Equity Method; 166 companies Unconsolidated subsidiaries; 120 companies Nissan Shatai Manufacturing Co., Ltd. and 119 other companies Affiliates: 46 companies Tonox Co., Ltd. and 45 other companies These companies are not accounted for by the equity method, as their impact is not significant on the consolidated net income or loss, consolidated retained earnings or others. (3) Change in the Scope of Consolidation and Equity Method of Accounting The change in the scope of consolidation and equity method compared with that during the year ended March 31, 2009 was summarized as follows: Number of companies newly included in the scope of consolidation; 12 subsidiaries (Nissan International Insurance Company, Nissan Manufacturing RUS LLC. and 10 other companies) Number of companies excluded from the scope of consolidation; 4 subsidiaries (Nissan Buhin Minamikyushu Hanbai Co., Ltd., Nissan Motor Insurance Holding Co., and 2 other companies) Number of companies newly accounted for by the equity method; 10 companies (Automotive Energy Supply Corporation, World Logistics Service (U.S.A.) Inc. and 8 other companies) Number of companies ceased to be accounted for by the equity method of accounting: 3 companies (Nissan Industrial Equipment Co., Nissan Hokkaidou Service Center Co., Ltd. and 1 other company) The increase in the number of consolidated subsidiaries was primarily attributable to those newly established, acquired, or became material to the consolidated financial statements, and the decrease was mainly due to merger.

2. Fiscal Period of Consolidated Subsidiaries

 The fiscal year of the following consolidated subsidiaries is different from that of the Company (March 31)

December 31 year end Companies:

Dongfeng Motor Co., Ltd., Yulon Nissan Motor Co., Ltd., Nissan Mexicana, S.A. De C. V. and 35 other overseas subsidiaries

(2) Nissan Mexicana, S.A. De C. V. and 9 other consolidated subsidiaries whose fiscal year end is December 31 close their books of account at March 31 for consolidation reporting purpose.

With respect to Dongeng Motor Co., Ltd., Yulon Nissan Motor Co., Ltd. and 26 other companies, the necessary adjustments were made in consolidation to reflect any significant transactions from January 1 to March 31.

3. Significant Accounting Policies

(1) Valuation methods for assets

1) Securities

Held-to-maturity debt securities

Held-to-maturity debt securities are stated at amortized cost.

Other securities
 Marketable securities

Marketable securities classified as other securities are carried at fair value with changes in unrealized holding gain or loss, net of the applicable income taxes, directly included in net assets.

Cost of securities sold is calculated by the moving average method. Non-marketable securities

Non-marketable securities classified as other securities are carried at cost determined by the moving average method.

2) Derivative financial instruments

Derivative financial instruments are stated at fair value.

3) Inventories

Inventories are primarily stated at cost determined by the first-in and first-out method. Cost of Inventories is written-down when their carrying amounts become unrecoverable.

(2) Depreciation of property, plant and equipment

Depreciation of property, plant and equipment is calculated principally by straight-line method based on the estimated useful lives and economic residual value determined by the Company.

Depreciation of lease assets is calculated by the straight-line method base on the estimated useful lives or lease term and the estimated residual values.

(3) Basis for reserves and allowances Allowance for doubtful accounts

Allowance for doubtful accounts is provided for possible bad debt at the amount estimated based on past bad debts experience for normal receivables plus uncollectible amounts determined by reference to the collectibilities of individual doubful receivables.

Accrued warranty costs

Accrued warranty costs are provided to cover the cost of all services anticipated to be incurred during the entire warranty period in accordance with the warranty contracts and based on past experience.

Accrued retirement benefits

Accrued retirement benefits or prepaid pension costs are recorded principally at the amount calculated based on the retirement benefit obligation and the fair value of the pension plan assets at the end of the current fiscal year.

The net retirement benefit obligation at transition is primarily being amortized over a period of 15 years by the straight-line method. Prior service cost is being amortized as incurred by the straight-line method over periods which are shorter than the average remaining years of service of the eligible employees.

Actuarial gain or loss is amortized in the year following the year in which the gain or loss is recognized primarily by the straight-line method over periods which are shorter than the average remaining years of service of the eligible employees.

Accrued retirement benefits for directors and statutory auditors Accrued retirement benefits for directors and statutory auditors are recorded at the amount which would have been required to be paid in accordance with the Company's internal rules if those directors and statutory auditors had resigned their offices as of the balance sheet date.

(4) Foreign currency translation

Receivables and payables denominated in foreign currencies are translated into yen at the rates of exchange in effect at the balance sheet date, and differences arising from the translation are charged or credited to income. The balance sheet accounts of the foreign consolidated subsidiaries are translated into yen at the rates of exchange in effect at the balance sheet date, except for the components of net assets excluding minority interests which are translated at their historical exchange rates. Revenue and expense accounts are translated at the average rate of exchange in effect during the year. Differences arising from the translation are presented as translation adjustments and minority interests in its consolidated financial statements.

(5) Significant hedge accounting method

Hedge accounting

Primarily, deferred hedge accounting is applied for derivative instruments. Short-cut method, "Furiate-Shori," is applied for forward exchange contracts which are qualified for such treatment and related to the hedged items other than foreign currency denominated accounts receivables. Special treatment, "Tokurei-Shori," is applied for interest rate swaps which are qualified for such treatment.

- Hedging instruments and hedged items
- Hedging instruments—Derivative transactions
- Hedged items—Hedged items are primarily receivables and payables
 denominated in foreign currencies and others

Hedging policy

Based on the internal "Policies and Procedures for Risk Management" and "Delegation of Authorities" rules, expected risks such as fluctuations in foreign exchange and interest rate are hedged within certain extent Assessment of hedge effectiveness

- The assessment of hedge effectiveness is omitted when the terms are
- substantially same as those of hedging instruments. (6) Consumption Tax
- Transactions subject to consumption tax are recorded at amounts exclusive of consumption tax.
- (7) Filing of consolidated tax returns
- The Company and certain consolidated subsidiaries have been filing consolidated tax returns.

4. Valuation of assets and liabilities of consolidated subsidiaries

Assets and liabilities of consolidated subsidiaries acquired through business combinations are carried at fair value at the time of acquisition.

5. Amortization of goodwill and negative goodwill

Goodwill and negative goodwill in consolidated subsidiaries and in companies accounted for by the equity method have been amortized over periods not exceeding 20 years determined based on their expected life. However, immaterial differences are charged or credited to income in the year of acquisition.

6. Accounting changes

(1)Application of the "Practical Solution on Unification of Accounting Policies Applied to Foreign Subsidiaries for Consolidated Financial Statements" Effective April 1, 2008, the "Practical Solution on Unification of Accounting Policies Applied to Foreign Subsidiaries for Consolidated Financial Statements" (ASBJ Practical Issues Task Force (PITF) No. 18 issued on May 17, 2006) has been adopted.

The effect of this change was to decrease net sales by ¥160,145 million, gross profit by ¥147,683 million and increase operating loss by ¥2,649 million, but to decrease ordinary loss by ¥4,258 million, loss before income taxes and minority interests by ¥3,667 million and net loss by ¥2,349 million for the year ended March 31, 2009.

As a result of this change, as of April 1, 2008, total shareholders' equity increased by 447,114 million, total valuation, translation adjustments and others decreased by 487,892 million, minority interests decreased by 4898 million and total net assets decreased by 441,676 million.

(2)Classification to record sales incentive

Until the year ended March 31, 2008, "sales incentive" was deducted from net sales for the consolidated subsidiaries in The United States of America and Mexico, whereas it was included in "Selling, general and administrative expenses" for the Company and other consolidated subsidiaries. The treatment of sales incentive for all the overseas consolidated subsidiaries was unified to the effect that the sales incentive is deducted from net sales pursuant to the adoption of the "Practical Solution on Unification of Accounting Policies Applied to Foreign Subsidiaries for Consolidated Financial Statements" (ASBJ PITF No. 18 issued on May 17, 2006). As a result, effective April 1, 2008, the accounting for the sales incentive for the Company and domestic consolidated subsidiaries has been changed to that in which the sales incentive is deducted from net sales to unify the accounting principle among the consolidated subsidiaries and more appropriately present net sales.

As a result of this change, net sales and gross profit for the year ended March 31, 2009 decreased by ¥15,938 million compared with the corresponding amounts which would have been recorded if the previous method had been applied. However, as selling, general and administrative expenses decreased by the same amount, there was no effect on operating loss, ordinary loss, loss before income taxes and minority interests and net loss.

7. Changes in presentation

Main changes are as follows

- (1)Until the year ended March 31, 2008, "Merchandise and finished goods", "Work in process" and "Raw materials and supplies" were included in "Inventories", whereas these were presented separately in the year ended March 31, 2009.
- (2) Until the year ended March 31, 2008, "Current portion of long-term borrowings" and "Commercial papers" were included in "Short-term borrowings and current portion of bonds", whereas these were presented separately in the year ended March 31, 2009.

Notes to Consolidated Balance Sheet

1. Assets pledged as collateral:

	(Millions of yen)
 Assets pledged as collateral 	
Cash on hand and in banks	113
Sales finance receivables	1,197,682
Property, plant and equipment	604,490
Intangible fixed assets	25
Other non-current assets	3,772
Total	1,806,082
2) Liabilities secured by the above collateral	
Short-term borrowings	343,281
Long-term borrowings	1,078,778
(including the current maturities)	
Total	1,422,059

2. Accumulated depreciation of property, plant and equipment amounted to 4,182,020 million yen.

(The above amount includes depreciation of leased assets in the amount of 170,015 million yen.)

Contingent Liabilities	
At March 31, 2009, the Company and its consolid	lated subsidiaries had
the following contingent liabilities:	
	(Millions of yen)
As guarantor of employees' housing loans	

from banks and others	131,393
(129,326 for empl	oyees, 2,067 for others)

(2) Commitments to provide guarantees of	
indebtedness of unconsolidated subsidiaries	
and affiliates at the request of lending banks	716
	(Millions of yen)
Discounted notes receivable	1,834

Notes to Consolidated Statement of Changes in Net Assets

1. Shares issued and outstanding (as of March 31, 2009) Common stock 4,520,715 thousand shares

2. Dividends

Resolution	Type of shares	Cash dividends paid (millions of Yen)	Dividends per share (Yen)	Entitlement date	Effective date
Annual general meeting of shareholders on June 25, 2008	Common stock	81,496	20	March 31, 2008	June 26, 2008
Meeting of the Board of Directors on October 31, 2008	Common stock	44,807	11	September 30, 2008	November 28, 2008
Total		126,303			

(Note) Total dividends above have been obtained by deducting the amount corresponding to the equity of Renault shares held by the Company.

3. Type and number of shares to be issued upon the exercise of share			
subscription rights (as of Ma	arch 31, 2009)		
Common stock	31,602 thousand shares		

Notes to Amounts per share

Net assets excluding share subscription rights	
and minority interests per share	644.60 yen
Basic net loss per share	57.38 yen

Other

Not applicable

Amounts less than one million yen are rounded off.

6. Non-Consolidated Balance Sheet (As of March 31, 2009) (in millions of yen, () indicates loss or minus)

Accounts	Amount
Assets	
Current assets	
Cash on hand and in banks	318,039
Trade notes receivable	348
Trade accounts receivable	158,413
Finished goods	51,346
Work in process	33,662
Raw materials and Supplies	57,871
Advances paid	13,595
Prepaid expenses	25,911
Deferred tax assets	75,233
Short-term loans receivable from subsidiaries and affiliates	612,432
Other accounts receivable	70,128
Other	4,100
Allowance for doubtful accounts	(10,399)
Total current assets	1,410,685
Fixed assets	
Property, plant and equipment	
Buildings	224,171
Structures	40,073
Machinery & equipment	266,099
Vehicles	26,271
Tools, furniture and fixtures	183,213
Land	136,237
Construction in progress	50,156
Total property, plant and equipment	926,225
Intangible fixed assets	
Patent right	81
Leasehold right	216
Right of trademark	115
Software	41,340
Right of using facilities	139
Total intangible fixed assets	41,892
Investments and other assets	
Investment securities	11,098
Investments in subsidiaries and affiliates	1,435,824
Long-term loans receivable	98,527
Long-term loans receivable from employees	80
Long-term prepaid expenses	24,236
Deferred tax assets	15,302
Other	4,955
Allowance for doubtful accounts	(1,534)
Total investments and other assets	1,588,491
Total fixed assets	2,556,608
Total assets	3,967,294
10101 033613	0,007,294

Accounts	Amount
Liabilities	
Current liabilities	
Trade notes payable	38
Trade accounts payable	256,388
Short-term borrowings	216,355
Current portion of long-term borrowings	51,900
Commercial papers	305,000
Current portion of bonds	50,000
Lease obligations	56,856
Other accounts payable	26,051
Accrued expenses	208.444
Income taxes payable	26,144
Advances received	11.398
Deposits received	41,958
Employees' saving deposits	63,025
Unearned revenue	592
Accrued warranty costs	24,761
Other	1,313
Total current liabilities	1,340,228
Long-term liabilities	1,040,220
Bonds	297,975
Long-term borrowings	571,215
Lease obligations	73,510
Accrued warranty costs	41,168
Long-term deposits received	41,108
Other	7,244
Total long-term liabilities	991,519
Total liabilities	2,331,748
Net assets	
Shareholders' equity	
Common stock	605,813
Capital surplus	
Additional paid-in capital	804,470
Total capital surpluses	804,470
Retained earnings	
Legal reserve	53,838
Other retained earnings	
Reserve for reduction of replacement cost of specified properties	77,914
Reserve for special depreciation	795
Unappropriated retained earnings	241,787
Total earned surpluses	374,336
Treasury stock	(154,059)
Total shareholders' equity	1,630,561
Valuation, translation adjustments and others	
Unrealized holding gain on securities	3,455
Unrealized loss from hedging instruments	(560)
Total valuation, translation adjustments and others	2,894
Share subscription rights	2,088
Total net assets	1,635,545
Total liabilities and net assets	3,967,294
	1

7. Non-Consolidated Statements of Income

(For the year ended March 31, 2009)

(in millions of yen, () indicates loss or minus)

Accounts	Amount
Net sales	3,053,312
Cost of sales	2,976,552
Gross profit	76,760
Selling, general and administrative expenses	306,696
Operating loss	(229,935)
Non-operating income	
Interest income	7,567
Dividends income	350,827
Rent income	1,578
Miscellaneous income	929
Total non-operating income	360,903
Non-operating expenses	
Interest expenses	8,354
Interest on bonds	4,156
Interest on commercial papers	3,836
Interest on leased payable	1,539
Foreign exchange loss	26,742
Amortization of net retirement benefit obligation at transition	8,054
Miscellaneous expenses	16,328
Total non-operating expenses	69,011
Ordinary income	61,956
Special gains	
Gain on sales of fixed assets	50,537
Gain on sales of investment securities	390
Reversal of allowance for doubtful accounts	1,472
Other	4,263
Total special gains	56,664
Special losses	
Loss on sales of fixed assets	208
Loss on disposal of fixed assets	7,403
Impairment loss	1,931
Write-down of investments and receivables	87,877
Other	6,395
Total special losses	103,816
Income before income taxes	14,804
Income taxes-current	27,058
Income taxes-deferred	(4,867)
Total income taxes	22,190
Net loss	(7,385)

8. Non-Consolidated Statements of Changes in Net Assets (For the year ended March 31, 2009)

(in millions of yen, () indicates loss or minus)
------------------------	----------------------------

Accounts	Amount
Shareholders' equity	
Common stock	
Balance at the end of previous year	605,813
Balance at the end of current year	605,813
Capital surplus	
Legal capital surplus	
Balance at the end of previous year	804,470
Balance at the end of current year	804,470
Total capital surplus	
Balance at the end of previous year	804,470
Balance at the end of current year	804,470
Retained earnings	
Legal reserve	
Balance at the end of previous year	53,838
Balance at the end of current year	53,838
Other retained earnings	
Reserve for reduction of replacement cost of specified properties	
Balance at the end of previous year	84,875
Changes during the year	
Reversal of reserve for reduction entry of replaced property	(6,960)
Total changes during the year	(6,960)
Balance at the end of current year	77,914
Reserve for special depreciation	
Balance at the end of previous year	892
Changes during the year	002
Provision of reserve for special depreciation	94
Reversal of reserve for special depreciation	(191)
Total changes during the year	(191)
Balance at the end of current year	795
-	195
Unappropriated retained earnings Balance at the end of previous year	378,006
	378,000
Changes during the year	(405 000)
Cash dividends paid	(135,890)
Provision of reserve for special depreciation	(94)
Reversal of reserve for reduction entry of replaced property	6,960 191
Reversal of reserve for special depreciation	
Net loss	(7,385)
Total changes during the year	(136,218)
Balance at the end of current year	241,787
Total retained earnings	
Balance at the end of previous year	517,613
Changes during the year	
Cash dividends paid	(135,890)
Net loss	(7,385)
Total changes during the year	(143,276)
Balance at the end of current year	374,336
Treasury stock	
Balance at the end of previous year	(154,024)
Changes during the year	
Purchase of treasury stock	(34)
Total changes during the year	(34)
Balance at the end of current year	(154,059)
Total shareholders' equity	
Balance at the end of previous year	1,773,872
Changes during the year	
Cash dividends paid	(135,890)
Net loss	(7,385)
Purchase of treasury stock	(34)
Total changes during the year	(143,310)
	1,630,561

(in millions of yen, () indicates loss or minus)

Accounts	Amount
Valuation, translation adjustments and others	
Unrealized holding gain and loss on securities	
Balance at the end of previous year	6,026
Changes during the year	
Net changes in items other than those in shareholders' equity	(2,570)
Total changes during the year	(2,570)
Balance at the end of current year	3,455
Unrealized gain and loss from hedging instruments	
Balance at the end of previous year	
Changes during the year	
Net changes in items other than those in shareholders' equity	(560)
Total changes during the year	(560)
Balance at the end of current year	(560)
Total valuation, translation adjustments and others	
Balance at the end of previous year	6,026
Changes during the year	
Net changes in items other than those in shareholders' equity	(3,131)
Total changes during the year	(3,131)
Balance at the end of current year	2,894
Shares subscription rights	
Balance at the end of previous year	1,714
Changes during the year	
Net changes in items other than those in shareholders' equity	374
Total changes during the year	374
Balance at the end of current year	2,088
Total net assets	
Balance at the end of previous year	1,781,612
Changes during the year	
Cash dividends paid	(135,890)
Net loss	(7,385)
Purchase of treasury stock	(34)
Net changes in items other than those in shareholders' equity	(2,757)
Total changes during the year	(146,067)
Balance at the end of current year	1,635,545

9. Notes to Non-Consolidated Financial Statements

Significant Accounting Policies

1. Valuation of Assets

- (1)Securities
 - Held-to-maturity debt securities Held-to-maturity debt securities are stated at amortized cost (Straight-line method).
 - Equity securities issued by subsidiaries and affiliates Equity securities issued by subsidiaries and affiliates are carried at cost determined by the moving average method.
 - 3) Other securities
 - a) Marketable securities:

Marketable securities classified as other securities are carried at fair value with any changes in unrealized holding gain or loss, net of the applicable income taxes, directly included in net assets. Costs of securities sold is calculated by the moving average method.

b) Non-marketable securities:

Non-marketable securities classified as other securities are carried at cost determined by the moving average method.

- (2) Derivative financial instruments Derivative financial instruments are stated at fair value.
- (3) Inventories

Inventories are stated at cost determined by the first-in and first-out method. Cost of Inventories is written-down when their carrying amounts become unrecoverable.

2. Depreciation and amortization of fixed assets

(1) Property, plant and equipment

Depreciation of property, plant and equipment is calculated by straightline method based on the estimated useful lives and economic residual value determined by the Company.

(2) Intangible assets

Amortization of intangible assets is calculated by the straight-line method. Amortization of software for internal use is calculated by the straight-line method over the estimated useful lives (5 years).

(3)Lease Asset

Depreciation of lease assets is calculated by the straight-line method base on the estimated useful lives or lease terms and the estimated residual values.

3. Foreign currency translation

Receivables and payables denominated in foreign currencies are translated into yen at the rates of exchange in effect at the balance sheet date, and the differences arising from the translation are included in the statement of operations.

4. Basis for reserves and allowances

(1) Allowance for doubtful accounts

- The allowance for doubtful accounts is provided for possible bad debt at the amount estimated based on the past bad debts experience for normal receivables plus uncollectible amounts determined by reference to the collectibilities of individual doubtful receivables.
- (2) Accrued warranty costs

Accrued warranty costs are provided to cover the cost of all services anticipated to be incurred during the entire warranty period in accordance with the warranty contracts and based on past experience.

(3) Accrued retirement benefits

Accrued retirement benefits or prepaid pension costs are provided for payment of retirement benefits at the amount calculated based on the retirement benefit obligation and the fair value of pension plan assets at the end of this fiscal year.

The net retirement benefit obligation at transition is being amortized over a period of 15 years on a straight-line method. Prior service cost is being amortized as incurred by the straight-line method over the periods which are shorter than the average remaining years of service of the eligible employees.

Actuarial gain or loss is amortized in the year following the year in which the gain or loss is recognized by the straight-line method over periods which are shorter than the average remaining years of service of the elicible employees.

5. Other significant accounting policies

(1) Significant hedge accounting method

1) Hedge accounting

Primarily, deferred hedge accounting is applied for derivative instruments.

Short-cut method, "Furiate-Shori," is applied for forward exchange contracts which are qualified for such treatment and related to the hedged items other than foreign currency denominated accounts receivables.

Special treatment, "Tokurei-Shori," is applied for interest rate swaps which are qualified for such treatment.

- 2) Hedging instruments and hedged items
 - Hedging instruments—Derivative transactions Hedged items—Mainly receivables and payables denominated in foreign currencies, and other.
- 3) Hedging policy

Based on internal "Policies and Procedures for Risk Management" and "Delegation of Authorities" rules, risks for foreign exchange and interest rate fluctuations are hedged within the certain extent.

4) Assessment of hedge effectiveness

The assessment of hedge effectiveness is omitted when the terms of transaction are substantially same as those of hedging instruments.

(2)Consumption Tax

Transactions subject to consumption tax are recorded at amounts exclusive of consumption tax.

(3)Filing of consolidated tax returns

The Company has been filing consolidated tax returns.

6. Accounting changes

(Classification to record sales incentive)

Until the year ended March 31, 2008, "sales incentive" was included in "Selling, general and administrative expenses" for the Company. The treatment of sales incentive for all the overseas consolidated subsidiaries was unified to the effect that the sales incentive is deducted from net sales pursuant to the adoption of the "Practical Solution on Unification of Accounting Policies Applied to Foreign Subsidiaries for Consolidated Financial Statements" (ASBJ PITF No. 18 issued on May 17, 2006). As a result, effective April 1, 2008, the accounting for the sales incentive for the Company has been changed to that in which the sales incentive is deducted from net sales to unify the accounting principle among the consolidated subsidiaries and more appropriately present net sales. As a result of this change, net sales and gross profit decreased by 40,254 million compared with the corresponding amounts which would have been recorded if the previous method had been applied. However, as selling, general and administrative expenses decreased by the same amount, there was no effect on operating loss, ordinary income, income before income taxes and net loss.

7. Changes in presentation

Main changes are as follows

- (1)Until the year ended March 31, 2008, "Raw materials" and "Supplies" were presented separately, whereas these were merged in "Raw materials and supplies" in the year ended March 31, 2009.
- (2)Until the year ended March 31, 2008, "Interest on bonds", "Interest on commercial papers" and "Interest on leased payable" were included in "Interest expense", whereas these were presented separately in the year ended March 31, 2009.

(3)Until the year ended March 31, 2008, "Write-down of investments and receivables" was included in "Other" in Special losses, whereas this was presented separately in the year ended March 31, 2009.

Notes to Non-Consolidated Balance Sheet

- 1. Accumulated depreciation of property, plant and equipment amounted to 1,257,290 million yen.
 - (The above amount includes depreciation of leased assets in the amount of 93,815 million yen.)
- 2. Guarantees given and other items

 Guarantees given 	
Employees	118,166 million yen
Nissan Motor Manufacturing (UK) Ltd.	6,980 million yen
Nissan South Africa (Pty) Ltd.	3,268 million yen
Nissan North America, Inc.	1,243 million yen
Others	9,107 million yen
Total	138,766 million yen

Commitments to provide guarantees of indebtedness
 Hibikinada Development Co., Ltd.
 716 million yen

Keepwell Agreements
 Provided for the following companies
 Nissan Motor Acceptance Corp.

Nissan Motor Acceptance Corp.	2,044,184 million yen
Nissan Financial Services Co., Ltd.	763,000 million yen
Nissan Leasing (Thailand) Co., Ltd.	22,314 million yen
Total	2,829,499 million yen

 Monetary receivables from and payables to subsidiaries and affiliates: (except for separately disclosed)

Short-term monetary receivables:	161,256 million yen
Long-term monetary receivables:	98,015 million yen
Short-term monetary payables:	345,835 million yen
Long-term monetary payables:	6,468 million yen

4. As endorser of documentary export bills discounted with banks: 3,481 million yen

Notes to Non-Consolidated Statements of Income

Transactions with subsidiaries and affiliates	
Sales to subsidiaries and affiliates:	2,614,174 million yen
Purchases from subsidiaries and affiliates:	1,148,775 million yen
Transactions with subsidiaries and	
affiliates other than operating transactions:	363,035 million yen
Purchases from subsidiaries and affiliates: Transactions with subsidiaries and	1,148,775 million yen

Note to Non-Consolidated Statements of Changes in Net Assets

Treasury stock (as of March 31, 2009) Common stock 137,185 thousand shares

Note relating to deferred tax assets and liabilities

Deferred tax assets mainly consisted of those deriving from accrued retirement benefits, accrued warranty costs and others.

Deferred tax liabilities mainly consisted of those deriving from reserves under special Taxation Measures Law, unrealized holding gain on securities and others.

Valuation allowance provided against deferred tax assets amounted to 65,387 million yen.

Note relating to related party transaction

Subsidiaries, affiliates and others

						(in millio	ons of yen
Attribute	Name	Percentage of voting right held by the company	Relation	Nature of transactions	Amount of the transactions	Account	Balance at the end of fiscal year
Subsidiary	Nissan North America, Inc.	Directly100%	Purchasing products manufactured by NML Concurrent positions held by directors	Sales Dividend income	678,826 332,693	Trade accounts receivable	26,084
Subsidiary	Nissan International SA	Ownership Indirectly 100%	Purchasing products manufactured by NML Concurrent positions held by directors	Sales	307,117	Trade accounts receivable	9,004
Subsidiary	Nissan Finance Co., Ltd.	Ownership Directly100%	Making loans to domestic subsidiaries	Making loans	590,164	Short-term loans receivable from subsidiaries and affiliates	590,164
Subsidiary	Nissan International Finance Singapore Pte. Ltd.	Directly100%	Making loans to NML	Borrowing loans	86,355	Short-term borrowings	86,355
Subsidiary	Nissan Motor Acceptance Corp.		Providing sales finance services for vehicles manufactured by the company	Making loans Guarantees given and other (Keepwell Agreements)	98,015 2,044,184	Long-term loans receivable —	98,015
Subsidiary	Nissan Financial Services Co., Ltd.	Ownership Directly100%	Lease of car	Guarantees given and other (Keepwell Agreements)	763,000	-	-
Subsidiary	Nissan Shatai Co., Ltd.	Ownership Directly 42.91% Indirectly 0.03%	Manufacturing certain products on behalf of NML	Purchases	287,434	Trade accounts payable Advances paid Accrued expenses	43,491 4,424 5,235

Terms and conditions of transactions and policies on deciding terms and conditions (1) Sales of products and parts are decided considering market prices and total costs.

(2) Purchase of products is decided after investigation and negotiation considering bidding prices, existing prices, and market price of our products. Parts provided to subcontractors are offset against the purchase costs, and after negotiation, at the amount which is decided based on the price calculated using the cost.

Others

- (1) The Company provides guarantees to the borrows of its subsidiaries. In addition, the Company provides keepwell agreements, as a part of guarantee, in order to enhance the credits.
- (2) The Company has borrowings and lendings with its group companies. The interest rate is determined by reference to market rates.
- (3) Dividend income from subsidiaries of which the Company has all voting rights are decided considering its financial condition.

Notes to Amounts per share

Net assets excluding share subscription rights per share	372.63 yen
Basic net loss per share	1.68 yen

Other

Not applicable

Amounts less than one million yen have been omitted.

10. Copy of Consolidated Independent Auditors' Report

Report of Independent Auditors

To the Board of Directors Nissan Motor Co., Ltd. May 12, 2009

Ernst & Young ShinNihon LLC

/s/ Yasunobu Furukawa (seal) Designated and Engagement Partner Certified Public Accountant

/s/ Kenji Ota (seal) Designated and Engagement Partner Certified Public Accountant

/s/ Yoji Murohashi (seal) Designated and Engagement Partner Certified Public Accountant

/s/ Takeshi Hori (seal) Designated and Engagement Partner Certified Public Accountant

Pursuant to Article 444, Section 4 of the Company Law, we have audited the consolidated balance sheet, the consolidated statement of income, the consolidated statement of changes in net assets and the notes to the consolidated financial statements of Nissan Motor Co., Ltd. (the "Company") applicable to the fiscal year from April 1, 2008 through March 31, 2009. These consolidated financial statements are the responsibility of the Company's management. Our responsibility is to express an opinion on these consolidated financial statements based on our audit.

We conducted our audit in accordance with auditing standards generally accepted in Japan. Those standards require that we plan and perform the audit to obtain reasonable assurance about whether the consolidated financial statements are free of material misstatement. An audit includes examining, on a test basis, evidence supporting the amounts and disclosures in the consolidated financial statements. An audit also includes assessing the accounting principles used and significant estimates made by management, as well as evaluating the overall presentation of the consolidated financial statements. We believe that our audit provides a reasonable basis for our opinion.

In our opinion, the consolidated financial statements referred to above present fairly, in all material respects, the financial position and results of operations of the Nissan Group, which consisted of the Company and consolidated subsidiaries, applicable to the fiscal year ended March 31, 2009 in conformity with accounting principles generally accepted in Japan.

Supplemental Information

(1) As described in Note 6 of "Basis of Consolidated Financial Statements," effective April 1, 2008, the Company adopted a new practical guideline with respect to unification of accounting policies applied by foreign subsidiaries in the preparation of consolidated financial statements.

(2) As described in Note 6 of "Basis of Consolidated Financial Statements," effective April 1, 2008, the sales incentive for the Company and domestic consolidated subsidiaries has been deducted from net sales, whereas it was included in selling, general and administrative expenses in the previous years.

We have no interest in the Company which should be disclosed in compliance with the Certified Public Accountants Law.

11. Copy of Independent Auditors' Report

Report of Independent Auditors

May 12, 2009

To the Board of Directors Nissan Motor Co., Ltd.

Ernst & Young ShinNihon LLC

/s/ Yasunobu Furukawa (seal) Designated and Engagement Partner Certified Public Accountant

/s/ Kenji Ota (seal) Designated and Engagement Partner Certified Public Accountant

/s/ Yoji Murohashi (seal) Designated and Engagement Partner Certified Public Accountant

/s/ Takeshi Hori (seal) Designated and Engagement Partner Certified Public Accountant

Pursuant to Article 436, Section 2, Paragraph 1 of the Company Law, we have audited the balance sheet, the statement of income, the statement of changes in net assets, the notes to the financial statements and the related supplementary schedules of Nissan Motor Co., Ltd. (the "Company") applicable to the 110th fiscal year from April 1, 2008 through March 31, 2009. These financial statements and the related supplementary schedules are the responsibility of the Company's management. Our responsibility is to express an opinion on these financial statements and the related supplementary schedules based on our audit.

We conducted our audit in accordance with auditing standards generally accepted in Japan. Those standards require that we plan and perform the audit to obtain reasonable assurance about whether the financial statements and the related supplementary schedules are free of material misstatement. An audit includes examining, on a test basis, evidence supporting the amounts and disclosures in the financial statements and the related supplementary schedules. An audit also includes assessing the accounting principles used and significant estimates made by management, as well as evaluating the overall presentation of the financial statements and the related supplementary schedules. We believe that our audit provides a reasonable basis for our opinion.

In our opinion, the financial statements and the related supplementary schedules referred to above present fairly, in all material respects, the financial position and results of operations of Nissan Motor Co., Ltd. applicable to the 110th fiscal year ended March 31, 2009 in conformity with accounting principles generally accepted in Japan.

Supplemental Information

As described in Note 6 of "Significant accounting policies," effective April 1, 2008, the sales incentive for the Company has been deducted from net sales, whereas it was included in selling, general and administrative expenses in the previous years.

We have no interest in the Company that should be disclosed pursuant to the provisions of the Certified Public Accountants Law.

12. Copy of Audit Report of Board of Statutory Auditors

Audit Report

Regarding the performance of duties by directors for the 110th business year beginning April 1, 2008, and ending March 31, 2009, the Board of Statutory Auditors hereby submits its audit report, which has been prepared through discussions based on the audit reports prepared by the respective statutory auditors, as follows:

1. Methods and Contents of Audit by the Statutory Auditors and the Board of Statutory Auditors

The Board of Statutory Auditors determined, among other things, the auditing policies; received reports regarding the status of execution of audit and its results from each statutory auditor; received reports from directors, other relevant employees and independent auditors concerning the performance of their duties; and, when necessary, requested them to provide explanations.

In accordance with the statutory auditors' auditing standards specified by the Board of Statutory Auditors and in conformity with auditing policies, each statutory auditor ensured to communicate effectively with directors, employees in the internal audit division and other relevant employees; made efforts to collect necessary information and improve auditing environment; attended the meetings of the Board of Directors and other important meetings; received reports from directors and relevant employees regarding the performance of their duties; requested them to provide explanations when necessary; examined important decision documents and associated information; and studied the operations and financial conditions at the head office as well as other principal offices and plants. Moreover, the statutory auditors monitored and verified the contents of resolutions of the Board of Directors regarding the implementation of systems required to be implemented to ensure the proper operations of corporations under Article 100, Paragraphs 1 and 3 of the Enforcement Regulations of the Corporate Law including a system to ensure that the performance of duties by directors is in compliance with the laws, regulations and the Articles of Incorporation, and the status of the system (internal control system) implemented according to such resolutions. With respect to internal control systems for preparing financial reports, the statutory auditors regularly received reports regarding status of implementation, evaluation and auditing of the internal control systems concerned from directors and relevant employees as well as Ernst & Young ShinNihon LLC, and requested them to provide explanations when necessary. As for the subsidiaries, the statutory auditors ensured to communicate effectively with directors, statutory auditors and other personnel of subsidiaries and to exchange information therewith, and, when necessary, received reports from the subsidiaries regarding their business. Based on the above methods, the statutory auditors examined the business report and supplementary schedules for this business year.

In addition, the statutory auditors monitored and verified whether the independent auditors were maintaining their independence and properly performing audits; received reports from the independent auditors on the performance of their duties; and, when necessary, requested them to provide explanations. The statutory auditors also neceived from the independent auditors a notice confirming that "the system to ensure proper performance of duties" (matters stipulated in each paragraph of Article 131 of Corporate Calculation Regulations) was properly implemented according to the "Standards on Quality Control for Audit" (October 28, 2005, Business Accounting Deliberation Council) and other relevant standards, and, when necessary, auditors examined the non-consolidated financial statements (non-consolidated balance sheet, non-consolidated statement of income, non-consolidated statement of changes in net assets and notes to non-consolidated financial statements) and supplementary schedules as well as consolidated statement of changes in net assets and notes to consolidated statement of income, consolidated statement of changes in net assets attements).

2. Audit Results

- (1) Audit results concerning business reports, etc.
- In our opinion, the business reports and supplementary schedules fairly represent the Company's conditions in accordance with the related laws and regulations, and the Articles of Incorporation.
- With regard to the performance of duties by the directors, we have found no evidence of wrongful action or material violation of related laws and regulations nor of the Articles of Incorporation.
- In our opinion, resolutions of the meetings of the Board of Directors regarding the internal control system are fair and reasonable. Furthermore, we have found no matters to remark regarding the performance of duties by directors in relation to the internal control system.
- In addition, we have received from directors and relevant employees as well as Ernst & Young ShinNihon LLC reports stating no material defects was found in the internal control systems for preparing financial reports.
- (2) Audit results concerning non-consolidated financial statements and supplementary schedules
 - In our opinion, the methods and results employed and rendered by the independent auditors, Ernst & Young ShinNihon LLC, are fair and reasonable
- (3) Audit results concerning consolidated financial statements In our opinion, the methods and results employed and rendered by the independent auditors, Ernst & Young ShinNihon LLC, are fair and reasonable.

May 19, 2009

	r (Outside Statutory Auditor) r (Outside Statutory Auditor) (Outside Statutory Auditor)	Board Masal Taked Toshiy Taken
Statutory Auditor	(Outside Statutory Auditor)	Такег

Board of Statutory Auditors Masahiko Aoki Takeo Otsubo Toshiyuki Nakamura Takemoto Ohto

Shareholder Memo

Fiscal Year-End	March 31
Record Date	March 31 (for interim dividends: September 30)
General Shareholders' Meeting	June
Proxy Record Date	March 31
Transfer Agent and Register	The Chuo Mitsui Trust & Banking Co., Ltd. 33-1, Shiba 3-chome, Minato-ku Tokyo 105-8574 Japan
Business Office of Transfer Agent	The Chuo Mitsui Trust & Banking Co., Ltd. Stock Transfer Agency Department 8-4, Izumi 2-chome, Suginami-ku Tokyo 168-0063 Japan Tel: 0120-78-2031

Company Name:	NISSAN MOTOR CO., LTD.		
Registered Head Office:		2, Takara-cho, Kanagawa-ku, Yokohama-shi, Kanagawa 220-8623 Japan	

Corporate Headquarters: 17-1, Ginza 6-chome, Chuo-ku, Tokyo 104-8023 Japan Tel: (03)3543-5523

Corporate Information Website

http://www.nissan-global.com/EN/HOME/

Investor Relations

http://www.nissan-global.com/EN/IR/